

100VAC Input/5VDC (200mA) Output

Non-Isolated AC/DC Converter

BP5063-5

Absolute Maximum Ratings

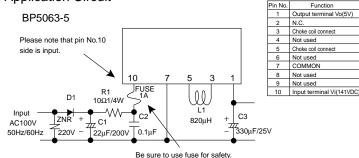
| Parameter | Symbol | Limits | Unit |
|-----------------------------|--------|-------------|------|
| Input voltage | Vi | 170 | V |
| Maximum Output current | Iomax | 200 | mApk |
| ESD endurance | Vsurge | 2 | kV |
| Operating temperature range | Topr | -25 to +80 | °C |
| Storage temperature range | Tstg | -25 to +105 | °C |
| Maximum surface temperature | Tcmax | 105 | °C |

Electrical Characteristics

| Parameter | Symbol | Min. | Тур. | Max. | Unit | Conditions |
|-----------------------------|--------|------|------|------|------|--------------------------|
| Input voltage range | Vi | 113 | 141 | 170 | V | DC(80 to 120VAC) |
| Output voltage | Vo | 4.7 | 5.0 | 5.3 | V | Vi=141V, Io=100mA |
| Output current | lo | 0 | - | 200 | mA | Vi=141V *1 |
| Line regulation | Vr | - | 0.05 | 0.15 | V | Vi=113 to 170V, Io=100mA |
| Load regulation | VI | - | 0.07 | 0.20 | V | Vi=141V, Io=0 to 100mA |
| Output ripple voltage | Vp | - | 0.05 | 0.15 | Vp-p | Vi=141V, Io=100mA *2 |
| Power conversion efficiency | η | 50 | 62 | - | % | Vi=141V, Io=200mA |

*1 Maximum output current varies depending on ambient temperature ; please refer to derating curve.
*2 Spike noise is not included in output ripple voltage.

Application Circuit

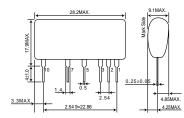


Please verify operation and characteristics in the customer's circuit before actual usage. Ensure that the load current does not exceed the maximum rating.

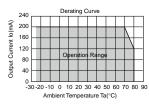
External Component Specifications

| FUSE: Fuse | Use a quick-acting fuse 1A |
|-----------------------------------|----------------------------------------------------------------------------------------------------------------------------------------------------------------------------------------------------------------------------------------|
| C1: Input smoothing capacitor | Capacitance : 22 to $100\mu F$ Rated voltage : 200V or higher Ripple current is 0.13Arms above. |
| C2: Noise reduction capacitor | Capacitance : 0.1 to $0.22\mu F$ Rated voltage : 200V or higher Use a film or ceramic capacitor to reduce voltage noise. Evaluate under actual conditions before use. |
| C3: Output smoothing capacitor | Capacitance : 100 to $470\mu F$ Rated voltage : 16V or higher, ESR is 0.25 Ω max. Ripple current is 0.25Arms or above. Evaluate performance in actual set. |
| D1: Rectifier diode | In the absolute maximum ratings, the reverse peak voltage should be 400V or higher, the average rectifying current should be 0.5A or higher, and the peak surge current 20A or higher. (Full-wave rectification can be used.) |
| L1: Choke coil | Coil for switching regulator. The inductance should be 820µH, the rated direct current should be 0.42A or above in order to prevent abnormal heating or oscillation. |
| R1: Noise reduction resistor | 10 to 22Ω 1/4W Optional for voltage noise reduction. Determine the ideal value through actual evaluation. |
| ZNR: Varistor | A varistor must be used to protect the part from lightning surges and static electricity. |

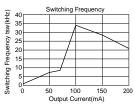
Dimensions (Unit : mm)



Derating Curve



Switching Frequency



Conversion Efficiency

| | 100 | C(| onvers Fa=25° | ion E °C, V | Efficie i=141 | ncy V) | | |
|-----------------------|-----------|----|------------------|----------------|------------------|-----------|---|-----|
| 2 | 100 90 | | | | | | | |
| ž | 80 | | | | | | | |
| 5 S | 70 | | | | | | | |
| Conversion Efficiency | 60 | | | | | | | _ |
| Ĕ | 50 | | | \sim | | | | |
| <u>п</u> | 40 | | | | | | | |
| ē | 30 | / | | | | | | |
| 5 | 20 | | | | | | | |
| Ž | 10 | | | | | | | |
| 3 | 0 | | | | | | | |
| | 0 | | 50 | 10 | 00 | 150 |) | 200 |
| | | 0 | Nutrout | Curr | ont Io | (m) | | |

Load Regulation

| | 5.3 | (T | Load F a=25° | Regi C, V | ulation i=141 | v) | | |
|---|---------------------------------|-----|-----------------|--------------|------------------|---------------|---|----|
| | 0.0 | | | | | | | |
| Š | 5.2 | | | | | \pm | | _ |
| Š | 5.2 5.1 5.0 4.9 4.8 | | | | | \rightarrow | | _ |
| g | | | | _ | | | | _ |
| ₩ | 5.0 | | | - | | - | | _ |
| ž | 4.9 | | | | | | | _ |
| đ | | | | | | | | |
| ž | 4.8 | | | | | | | |
| 0 | 4.7 | | | | | | | |
| | |) 5 | 0 | 10 | 0 | 150 |) | 20 |
| | | 0 | utput C | urre | ent lo(| mA) | | |

Surface Temperature Increase

| Surface Temperature Increase |
|------------------------------------------------------------------------------------------------------------------|
| Q 40 (Ta=25°Ċ, Vi=141V) Q 25 20 20 20 20 20 20 20 20 20 20 20 20 20 |

Power Module Usage Precautions

Safety Precautions

- 1) The products are designed and manufactured for use in ordinary electronic equipment (i.e. AV/OA/ telecommunication/amusement equipment, home appliances). Please consult with the Company's (ROHM) sales staff if intended for use in devices requiring high reliability (e.g. medical/transport/ aircraft/spacecraft equipment, nuclear power/fuel controllers, automotive/safety devices) and whose malfunction may result in injury or death. In this case, failsafe measures must be taken, including the following:
 - [a] Installation of protection circuits in order to improve system safety
 - [b] Incorporation of redundant circuits in the case of single-circuit failure
- 2) The products are designed for use under normal conditions. Application in special environments can cause a deterioration in product performance. Therefore, verification and confirmation of product performance, prior to use, is recommended. The following environments are considered to be 'special':

 [a] Outdoors, exposed to direct sunlight or dust
 - [b] In contact with liquids, such as water, oils, chemicals, or organic solvents
 - [c] In areas where exposure to the sea air or corrosive gases (i.e. Cl₂, H₂S, NH₃, SO₂, NO₂) can occur
 - [d] In places where the products may be in contact with static electricity or electromagnetic waves
 - [e] In proximity to heat-producing items, plastic cords, or flammable materials
 - [f] In contact with sealing or coating products, such as resin
 - [g] In contact with unclean solder or exposed to water or water-soluble cleaning agents used after soldering
 - [h] In areas where dew condensation occurs
- 3) The products are not designed to be radiation resistant
- 4) The Company is not responsible for any problems resulting from use of the products under conditions not recommended herein.
- 5) The Company should be notified of any product safety issues. Moreover, product safety issues should be periodically monitored by the customer.

Application Notes

- 1) A sufficient margin must be allowed if changes are made to the peripheral circuit due to variations in the inherent tolerances of the external components as well as transient and static characteristics. In addition, please be aware that the Company has not conducted investigations on whether or not particular changes in the example application circuits would result in patent infringement.
- 2) The application examples, their constants, and other types of information contained herein are applicable only when the products are used in accordance with standard methods.

Therefore, if mass production is intended, sufficient consideration to external conditions must be made.

Notes Regarding Industrial Property

- 1) The specifications included herein contain information related to the Company's industrial property. Their use other than pertaining to the relevant products is forbidden. Duplication and/or disclosure to a third party without express written permission is strictly prohibited.
- 2) Product information and data, including application examples, contained in the specifications are for reference purposes only; the Company does not guarantee the industrial/intellectual property rights or any other rights of a third party. Accordingly, the Company shall not bear responsibility for:
 [a] Infringement of the intellectual property rights of a third party
 [b] Problems arising from the use of the products listed herein
- 3) The Company prohibits the purchaser from exercising or using the intellectual/industrial property rights or any rights belonging to or are controlled by the Company, other than the right to use, sell, or dispose of the products.

Power Module Usage Precautions

Safety Precautions

- 1) The products are designed and manufactured for use in ordinary electronic equipment (i.e. AV/OA/ telecommunication/amusement equipment, home appliances). Please consult with the Company's (ROHM) sales staff if intended for use in devices requiring high reliability (e.g. medical/transport/ aircraft/spacecraft equipment, nuclear power/fuel controllers, automotive/safety devices) and whose malfunction may result in injury or death. In this case, failsafe measures must be taken, including the following:
 - [a] Installation of protection circuits in order to improve system safety
 - [b] Incorporation of redundant circuits in the case of single-circuit failure
- 2) The products are designed for use under normal conditions. Application in special environments can cause a deterioration in product performance. Therefore, verification and confirmation of product performance, prior to use, is recommended. The following environments are considered to be 'special':

 [a] Outdoors, exposed to direct sunlight or dust
 - [b] In contact with liquids, such as water, oils, chemicals, or organic solvents
 - [c] In areas where exposure to the sea air or corrosive gases (i.e. Cl₂, H₂S, NH₃, SO₂, NO₂) can occur
 - [d] In places where the products may be in contact with static electricity or electromagnetic waves
 - [e] In proximity to heat-producing items, plastic cords, or flammable materials
 - [f] In contact with sealing or coating products, such as resin
 - [g] In contact with unclean solder or exposed to water or water-soluble cleaning agents used after soldering
 - [h] In areas where dew condensation occurs
- 3) The products are not designed to be radiation resistant
- 4) The Company is not responsible for any problems resulting from use of the products under conditions not recommended herein.
- 5) The Company should be notified of any product safety issues. Moreover, product safety issues should be periodically monitored by the customer.

Application Notes

- 1) A sufficient margin must be allowed if changes are made to the peripheral circuit due to variations in the inherent tolerances of the external components as well as transient and static characteristics. In addition, please be aware that the Company has not conducted investigations on whether or not particular changes in the example application circuits would result in patent infringement.
- 2) The application examples, their constants, and other types of information contained herein are applicable only when the products are used in accordance with standard methods.

Therefore, if mass production is intended, sufficient consideration to external conditions must be made.

Notes Regarding Industrial Property

- 1) The specifications included herein contain information related to the Company's industrial property. Their use other than pertaining to the relevant products is forbidden. Duplication and/or disclosure to a third party without express written permission is strictly prohibited.
- 2) Product information and data, including application examples, contained in the specifications are for reference purposes only; the Company does not guarantee the industrial/intellectual property rights or any other rights of a third party. Accordingly, the Company shall not bear responsibility for:
 [a] Infringement of the intellectual property rights of a third party
 [b] Problems arising from the use of the products listed herein
- 3) The Company prohibits the purchaser from exercising or using the intellectual/industrial property rights or any rights belonging to or are controlled by the Company, other than the right to use, sell, or dispose of the products.

| | copying or reproduction of this document, in part or in whole, is permitted without the asent of ROHM Co.,Ltd. |
|---------------------------------|---------------------------------------------------------------------------------------------------------------------------------------------------------------------------------------------------------------------------------------------------------------------------------------------------------------------------------------------------------------------------------------------------------------------------------------------------------------------------------------------------------------------------------------------------------------------------------------------------------------------------------------------------------------------|
| The | e content specified herein is subject to change for improvement without notice. |
| "Pr | e content specified herein is for the purpose of introducing ROHM's products (hereinafte oducts"). If you wish to use any such Product, please be sure to refer to the specifications ich can be obtained from ROHM upon request. |
| illu | amples of application circuits, circuit constants and any other information contained herein strate the standard usage and operations of the Products. The peripheral conditions mus taken into account when designing circuits for mass production. |
| Ho | eat care was taken in ensuring the accuracy of the information specified in this document wever, should you incur any damage arising from any inaccuracy or misprint of such prmation, ROHM shall bear no responsibility for such damage. |
| exa imp oth | e technical information specified herein is intended only to show the typical functions of an imples of application circuits for the Products. ROHM does not grant you, explicitly o plicitly, any license to use or exercise intellectual property or other rights held by ROHM and er parties. ROHM shall bear no responsibility whatsoever for any dispute arising from the of such technical information. |
| equ | Products specified in this document are intended to be used with general-use electronic upment or devices (such as audio visual equipment, office-automation equipment, commu ation devices, electronic appliances and amusement devices). |
| The | Products specified in this document are not designed to be radiation tolerant. |
| | ile ROHM always makes efforts to enhance the quality and reliability of its Products, a duct may fail or malfunction for a variety of reasons. |
| aga fail sha | ase be sure to implement in your equipment using the Products safety measures to guard ainst the possibility of physical injury, fire or any other damage caused in the event of the ure of any Product, such as derating, redundancy, fire control and fail-safe designs. ROHM all bear no responsibility whatsoever for your use of any Product outside of the prescribed uppe or not in accordance with the instruction manual. |
| sys ma ins cor of t | e Products are not designed or manufactured to be used with any equipment, device o tem which requires an extremely high level of reliability the failure or malfunction of which y result in a direct threat to human life or create a risk of human injury (such as a medica trument, transportation equipment, aerospace machinery, nuclear-reactor controller, fuel- ntroller or other safety device). ROHM shall bear no responsibility in any way for use of any the Products for the above special purposes. If a Product is intended to be used for any ch special purpose, please contact a ROHM sales representative before purchasing. |
| be | ou intend to export or ship overseas any Product or technology specified herein that ma controlled under the Foreign Exchange and the Foreign Trade Law, you will be required to ain a license or permit under the Law. |



Thank you for your accessing to ROHM product informations. More detail product informations and catalogs are available, please contact us.

ROHM Customer Support System

http://www.rohm.com/contact/