

2. DELETE NOTE..

3. PLATED EDGE MAY BE DIVIDED UP IN BANKS DEPENDING UPON DESIGNED

4. REVIEW THE "EDGE MOUNT Q1 INTERFACES" ON THE PROCESSING LITERATURE SECTION OF SAMTEC.COM.

PROPRIETARY NOTE

THIS DOCUMENT CONTAINS INFORMATION CONIDENTIAL AND PROPRIETARY TO SAMTEC, INC. AND SHALL NOT BE REPRODUCED OR TRANSFERRED TO OTHER DOCUMENTS OR DISCLOSED TO OTHERS OR USED FOR ANY PURPOSE OTHER THAN THAT WHICH IT WAS OBTAINED WITHOUT THE EXPRESSED WRITTEN CONSENT OF SAMTEC, INC.

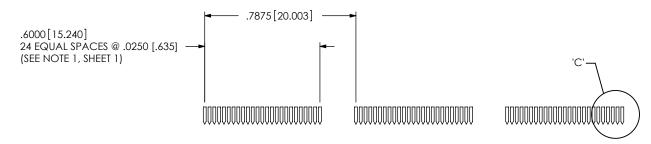


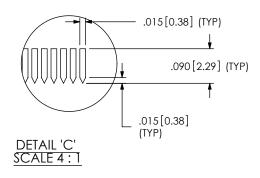
REVISION L

RECOMMENDED STENCIL LAYOUT FOR QSS-XXX-01-X-D-EMX

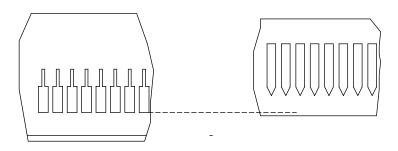
NOTE:

1. STENCIL TO BE .0060[.152] THICK 2. NOTE DELETED.





STENCIL APPLICATION SCALE 6:1 ALIGN EDGES AS SHOWN



PCB DETAIL

STENCIL DETAIL

PROPRIETARY NOTE

THIS DOCUMENT CONTAINS INFORMATION CONFIDENTIAL AND PROPRIETARY TO SAMTEC, INC. AND SHALL NOT BE REPRODUCED OR TRANSFERRED TO OTHER DOCUMENTS OR DISCLOSED TO OTHERS OR USED FOR ANY PURPOSE OTHER THAN THAT WHICH IT WAS OBTAINED WITHOUT THE EXPRESSED WRITTEN
CONSENT OF SAMTEC, INC.

