SURFACE MOUNT SILICON HIGH CURRENT, LOW V_F SCHOTTKY DIODE



SOT-23 CASE



www.centralsemi.com

DESCRIPTION:

The CENTRAL SEMICONDUCTOR CMPSH05-4 is a high current, low V_{F} 40 volt Schottky diode packaged in a space saving SOT-23 surface mount case. This device has been designed for small signal general purpose applications when small size and operational efficiency are prime requirements.

MARKING CODE: C054

FEATURES:

- Low V_F = 0.35V max @ 100mA
- V_{RRM} = 40V
- I_F = 500mA

MAXIMUM RATINGS: (T _A =25°C)	SYMBOL		UNITS
Peak Repetitive Reverse Voltage	V_{RRM}	40	V
Continuous Forward Current	I _F	500	mA
Peak Repetitive Forward Current, tp≤1.0ms	^I FRM	3.5	Α
Peak Forward Surge Current, tp=8.0ms	I _{FSM}	10	Α
Power Dissipation	P_{D}	350	mW
Operating and Storage Junction Temperature	T _J , T _{stg}	-65 to +150	°C
Thermal Resistance	ΘιΔ	357	°C/W

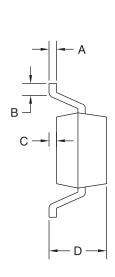
ELECTRICAL CHARACTERISTICS: (T_A=25°C unless otherwise noted)

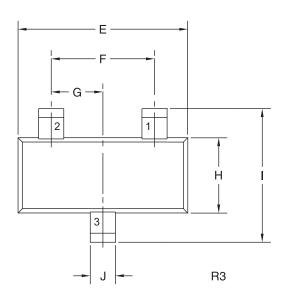
SYMBOL	TEST CONDITIONS	MIN	MAX	UNITS
I_{R}	V _R =10V		20	μΑ
I_{R}	V _R =30V		100	μΑ
BV_R	I _R =500μA	40		V
V_{F}	I _F =100μA		0.13	V
V_{F}	I _F =1.0mA		0.21	V
V_{F}	I _F =10mA		0.27	V
V_{F}	I _F =100mA		0.35	V
V_{F}	I _F =500mA		0.47	V
CJ	V_R =1.0 V , f=1.0 M Hz		50	pF

SURFACE MOUNT SILICON HIGH CURRENT, LOW V_F SCHOTTKY DIODE



SOT-23 CASE - MECHANICAL OUTLINE





LEAD CODE:

- 1) Anode 2) No Connection
- 3) Cathode

MARKING CODE: C054

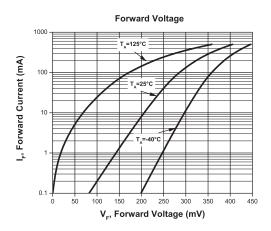
DIMENSIONS							
	INCHES		MILLIMETERS				
SYMBOL	MIN	MAX	MIN	MAX			
Α	0.003	0.007	0.08	0.18			
В	0.006	-	0.15	-			
С	-	0.005	-	0.13			
D	0.035	0.043	0.89	1.09			
Е	0.110	0.120	2.80	3.05			
F	0.075		1.90				
G	0.037		0.95				
Н	0.047	0.055	1.19	1.40			
I	0.083	0.098	2.10	2.49			
J	0.014	0.020	0.35	0.50			

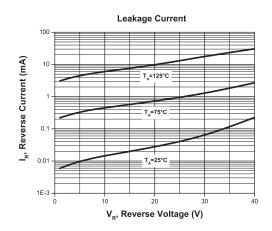
SOT-23 (REV: R3)

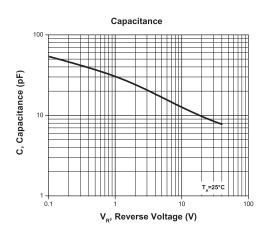


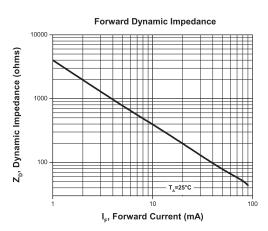


TYPICAL ELECTRICAL CHARACTERISTICS





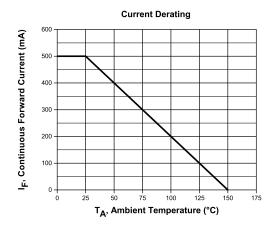


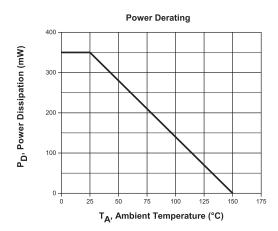






TYPICAL ELECTRICAL CHARACTERISTICS





OUTSTANDING SUPPORT AND SUPERIOR SERVICES



PRODUCT SUPPORT

Central's operations team provides the highest level of support to insure product is delivered on-time.

- Supply management (Customer portals)
- · Inventory bonding
- · Consolidated shipping options

- · Custom bar coding for shipments
- · Custom product packing

DESIGNER SUPPORT/SERVICES

Central's applications engineering team is ready to discuss your design challenges. Just ask.

- Free quick ship samples (2nd day air)
- Online technical data and parametric search
- SPICE models
- · Custom electrical curves
- Environmental regulation compliance
- · Customer specific screening
- · Up-screening capabilities

- · Special wafer diffusions
- · PbSn plating options
- Package details
- · Application notes
- · Application and design sample kits
- · Custom product and package development

CONTACT US

Corporate Headquarters & Customer Support Team

Central Semiconductor Corp. 145 Adams Avenue Hauppauge, NY 11788 USA

Main Tel: (631) 435-1110 Main Fax: (631) 435-1824

Support Team Fax: (631) 435-3388

www.centralsemi.com

Worldwide Field Representatives:

www.centralsemi.com/wwreps

Worldwide Distributors:

www.centralsemi.com/wwdistributors

For the latest version of Central Semiconductor's LIMITATIONS AND DAMAGES DISCLAIMER, which is part of Central's Standard Terms and Conditions of sale, visit: www.centralsemi.com/terms

(000)www.centralsemi.com