

Chip beads

For power line

Large current/Low DC resistance type

MPZ-H series

 $MPZ1005-H_{\rm \,type}$

MPZ1005-H

1005[0402 inch]*

* Dimensions code JIS[EIA]

REMINDERS FOR USING THESE PRODUCTS

Before using these products, be sure to request the delivery specifications.

SAFETY REMINDERS

Please pay sufficient attention to the warnings for safe designing when using this product.

⚠ REMINDERS	
The storage period is less than 12 months. Be sure to follow the storage conditions (temperature: 5 to 40°C, humidity: less). If the storage period elapses, the soldering of the terminal electrodes may deteriorate.	10 to 75% RH or
Do not use or store in locations where there are conditions such as gas corrosion (salt, acid, alkali, etc.).	
Before soldering, be sure to preheat components. The preheating temperature should be set so that the temperature difference between the solder temperature and does not exceed 150°C.	chip temperature
Soldering corrections after mounting should be within the range of the conditions determined in the specifications. If overheated, a short circuit, performance deterioration, or lifespan shortening may occur.	
When embedding a printed circuit board where a chip is mounted to a set, be sure that residual stress is not given to the overall distortion of the printed circuit board and partial distortion such as at screw tightening portions.	o the chip due to
Self heating (temperature increase) occurs when the power is turned ON, so the tolerance should be sufficient for design.	the set thermal
Carefully lay out the coil for the circuit board design of the non-magnetic shield type. A malfunction may occur due to magnetic interference.	
Use a wrist band to discharge static electricity in your body through the grounding wire.	
Do not expose the products to magnets or magnetic fields.	
Do not use for a purpose outside of the contents regulated in the delivery specifications.	
The products listed on this catalog are intended for use in general electronic equipment (AV equipment, telecommon ment, home appliances, amusement equipment, computer equipment, personal equipment, office equipment, mean ment, industrial robots) under a normal operation and use condition. The products are not designed or warranted to meet the requirements of the applications listed below, whose performance its requirements are not designed to safety or reliability or whose failure malfunction or trouble could cause socious designed.	surement equip-

- (1) Aerospace/aviation equipment
- (2) Transportation equipment (cars, electric trains, ships, etc.)
- (3) Medical equipment

person or property.

(4) Power-generation control equipment

set forth in the each catalog, please contact us.

- (5) Atomic energy-related equipment
- (6) Seabed equipment
- (7) Transportation control equipment

- (8) Public information-processing equipment
- (9) Military equipment
- (10) Electric heating apparatus, burning equipment
- (11) Disaster prevention/crime prevention equipment
- (12) Safety equipment
- (13) Other applications that are not considered general-purpose applications

When designing your equipment even for general-purpose applications, you are kindly requested to take into consideration securing protection circuit/device or providing backup circuits in your equipment.

If you intend to use the products in the applications listed below or if you have special requirements exceeding the range or conditions

EMC Components



Chip beads

For power line Large current/Low DC resistance type Product compatible with RoHS directive
Halogen-free
Compatible with lead-free solders

Overview of MPZ1005-H series

FEATURES

- Noise reduction solution for power line.
- This product is a low resistance of more than 30% than 「-C」 series standards.
- Reduced from the -C on the standard series power loss in circuits.
- Opposition Downsizing of 1608 shape easy due to the 30% or more improvement compared to the conventional power beads rated current.

APPLICATION

- O Noise removal for mobile devices such as smartphones and tablet terminals, and various modules.
- O Noise removal for PCs and recorders, household appliances such as STBs, smart grids, and industrial equipment.

■ PART NUMBER CONSTRUCTION

MPZ	1005	S	330	Н	Т	000
Series name	L×W×T dimensions (mm)	Material name	Impedance (Ω) at 100MHz	Characteristic type	Packaging style	internalcode
	1005 1.0×0.5x0.5	S	330 33	Н	T Taping	000
	·		900 90			

■ OPERATING TEMPERATURE RANGE, PACKAGE QUANTITY, PRODUCT WEIGHT

	Temperatu	ure ranges	Package quantity	Individual weight
Туре	Operating temperature (°C)	Storage temperature* (°C)	(pieces/reel)	(mg)
MPZ1005-H	-55 to +125	-55 to +125	10,000	1

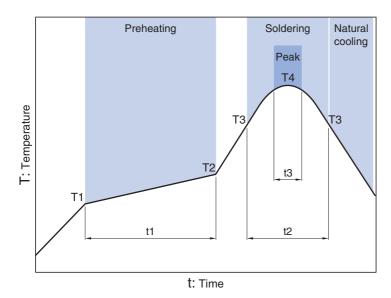
^{*} The storage temperature range is for after the assembly.

RoHS Directive Compliant Product: See the following for more details. https://product.tdk.com/info/en/environment/rohs/index.html

O Halogen-free: indicates that CI content is less than 900ppm, Br content is less than 900ppm, and that the total CI and Br content is less than 1500ppm.



■ RECOMMENDED REFLOW PROFILE



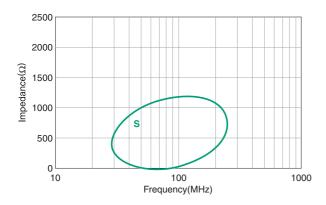
Preheatii	ng		Soldering		Peak	
Temp.		Time	Temp.	Time	Temp.	Time
T1	T2	t1	Т3	t2	T4	t3
150°C	180°C	60 to 120s	230°C	30 to 60s	250 to 260°C	10s



■ MATERIAL CHARACTERISTIC

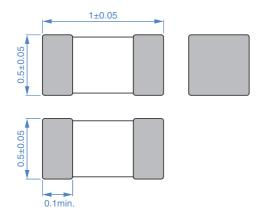
S material: Standard type that features impedance characteristics similar to those of a typical ferrite core. For power line applications in which the blocking region is near 100MHz. Impedance values selected for effectiveness at 40 to 300MHz.

TYPICAL MATERIAL IMPEDANCE CHARACTERISTICS





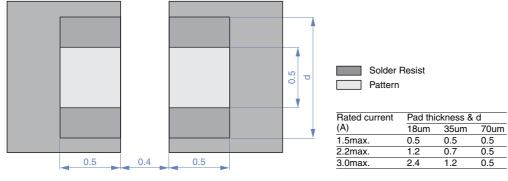
■SHAPE & DIMENSIONS





Dimensions in mm

■ RECOMMENDED LAND PATTERN



Dimensions in mm



ELECTRICAL CHARACTERISTICS

CHARACTERISTICS SPECIFICATION TABLES

Impedance		DC resistance	Rated current*	Part No.
[100MHz]				
(Ω)	Tolerance	(Ω)max.	(A)max.	
33	±25%	0.022	3.0	MPZ1005S330HT000
90	±25%	0.038	2.3	MPZ1005S900HT000
120	±25%	0.055	2.0	MPZ1005S121HT000

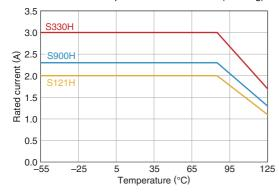
^{*} Please refer to the graph of rated current vs. temperature characteristics (derating) about the rating current at 85°C or more in temperature of the product.

O Measurement equipment

Measurement item	Product No.	Manufacturer
Impedance	E4991A+16192A	Keysight Technologies
DC resistance	Type-7556	Yokogawa

^{*} Equivalent measurement equipment may be used.

O Rated current vs. temperature characteristics (derating)

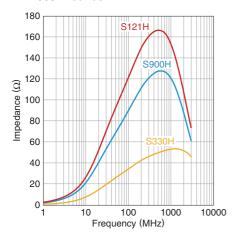




ELECTRICAL CHARACTERISTICS

□ Z VS. FREQUENCY CHARACTERISTICS (BY SERIES)

MPZ1005-H series

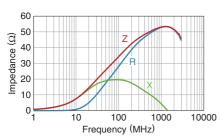




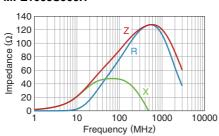
ELECTRICAL CHARACTERISTICS

Z, X, R VS. FREQUENCY CHARACTERISTICS

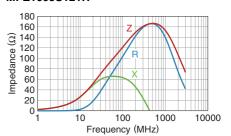
MPZ1005S330H



MPZ1005S900H



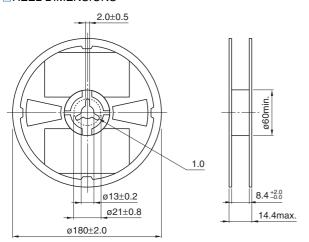
MPZ1005S121H





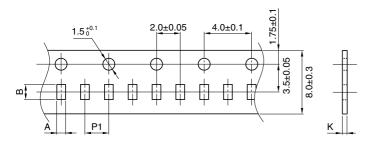
■PACKAGING STYLE

□REEL DIMENSIONS



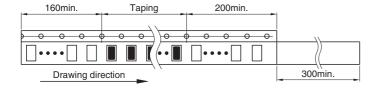
Dimensions in mm

□TAPE DIMENSIONS



Dimensions in mm

Туре	Α	В	P1	K
MPZ1005-H	0.65±0.1	1.15±0.1	2.0±0.05	0.8max.



Dimensions in mm