

140 COMMERCE DRIVE MONTGOMERYVILLE, PA 18936-1013 PHONE: (215) 631-9840 FAX: (215) 631-9855

RF & MICROWAVE TRANSISTORS
AVIONICS APPLICATIONS Features • 1025-1150 MHz • GOLD METALLIZATION • INFINITE VSWR CAPABILITY @ RATED CONDITIONS • Pout = 2 W MINIMUM

• G_P= 9 dB

DESCRIPTION:

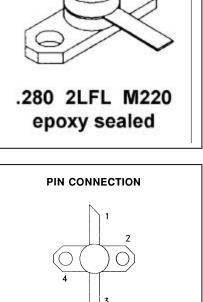
The MS2201 is a silicon NPN, Class C microwave transistor designed for Class C driver applications under DME or IFF pulse conditions. This device is capable of withstanding an infinite load VSWR at any phase angle under rated conditions.

ABSOLUTE MAXIMUM RATINGS (Tcase = 25° C)

Symbol	Parameter	Parameter Value	
P _{DISS}	Power Dissipation	10	W
V _{cc}	Collector-Supply Voltage	37	V
ТJ	Junction Temperature	200	°C
Ι _c	Device Current	250	mA
T _{STG}	Storage Temperature	-65 to +200	°C

Thermal Data

R _{TH(J-C)} Junction-case Thermal Resistance*	10	°C/W
--	----	------



3. Emitter

4. Base

1. Collector

2. Base



ELECTRICAL SPECIFICATIONS (Tcase = 25°C) STATIC

Symbol	Test Conditions		Value			
		Min.	Тур.	Max.	Unit	
BV _{CBO}	I _c = 1 mA	I _E = 0 mA	45			V
BV _{CER}	l _c = 5 mA	R _{BE} = 10Ω	45			v
BV _{EBO}	I _E = 1 mA	I _c = 0 mA	3.5			v
I _{CES}	V _{CE} = 35 V				1.0	mA
HFE	$V_{CE} = 5 V$	l _c = 100 mA	30		300	

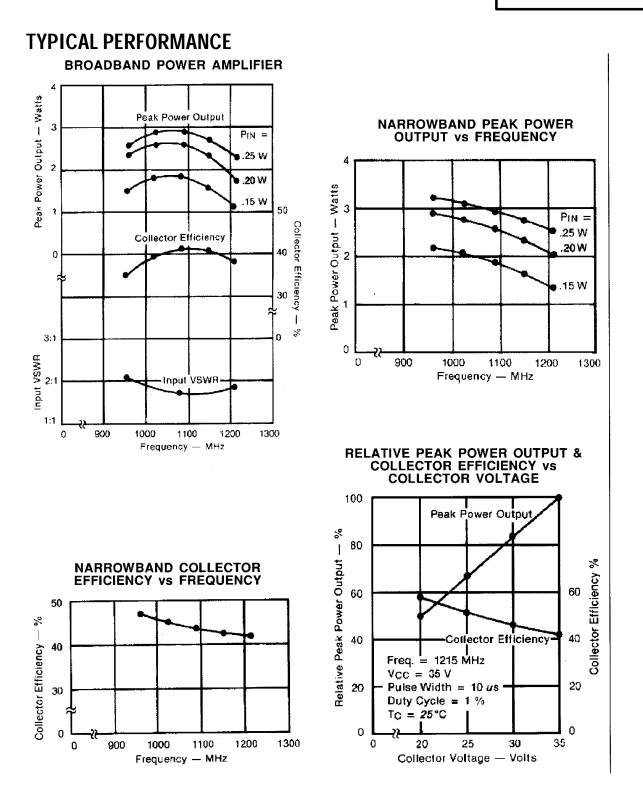
DYNAMIC

Symbol	Test Conditions		Value		
Symbol			Тур.	Max.	Unit
Ρουτ	f =1025 - 1150 MHz $P_{IN} = 250 \text{mW}$ $V_{CE} = 35 \text{V}$	2			w
ηc	f =1025 - 1150 MHz $P_{IN} = 250 \text{mW}$ $V_{CE} = 35 \text{V}$	35			%
G _P	f =1025 - 1150 MHz P _{IN} = 250mW V _{CE} =35V	9			dB

Conditions:

Pulse Width = 10 μ s Duty Cycle = 1%



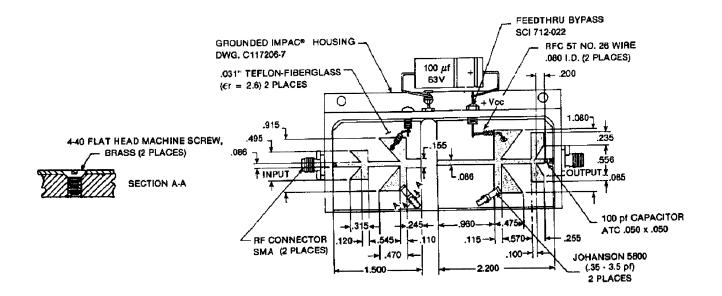


Advanced Power Technology reserves the right to change, without notice, the specifications and information contained herein Visit our website at **WWW.ADVANCEDPOWER.COM** or contact our factory direct.



TEST CIRCUIT

Ref.: Dwg. No. C127298

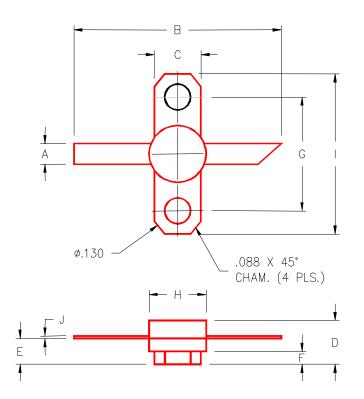


All dimensions are in inches.



PACKAGE MECHANICAL DATA

PACKAGE STYLE M220



	MINIMUM INCHES/MM	MAXIMUM INCHES/MM		MINIMUM INCHES/MM	MAXIMUM INCHES/MM
A	.100/		J	.003/0,08	.006/0,15
В	1.050/26,67				
С	.250,	/6,35			
D		.210/5,33			
E	.120/3,05	.130/3,30			
F	.062/1,58				
G	.562/	′14,28			
Н		.285/7,24			
	.800/	20,32			