

FÇj

7.50

 \oplus

Material:

Dim B

 \oplus

RECOMMENDED P.C.B LAYOUT TOP VIEW

●ltemĎClamp : Brass ,Ni plated ●ltem@Solder pin : Brass ,Tin plated

Electrical cULus/FIMKO

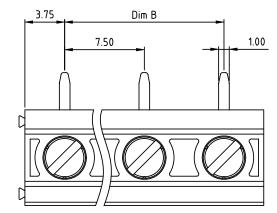
• Current rating: 16A/17.5A • Wire range: 1.5mm² • Solid wire(AWG): 12-28 • Stranded wire(AWG): 12-28 • Torque: 3.5Lb-In./0.5Nm

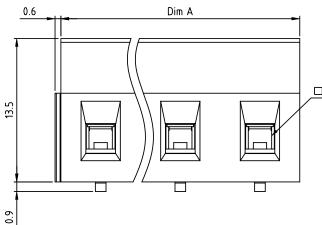
Voltage rating: 300VAC/300VAC

●ltem@Terminal housing :Thermoplastic (UL 94V-0)

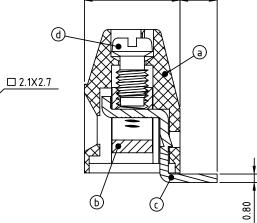
•ltem@Terminal screw: Steel Zinc plating"-"slot type

PRODUCT NUMBER	PITCH
VIxx41x000J0G	7.50 mm





1



9.0

3.5

	PART NO.: VI xx 4 1 x 0 0	6		0.80				Screw Wire st Withst Operat Solder	M3 rip leng anding V ing temp ng temp	th: 6-7n (oltage: perature erature al: c M	nm 1.6KV/2 2: -40°C : 260°C:	to +1 ±5°C∕!					
DIMENSION Dim A N×7.5 Dim B (N-1)×7.5 N=Number of contacts Poles Toleran	Color End stackable 0 Black (RAL90 No. of poles 2 Red (RAL300' 02 2 poles 3 Orange(RAL2 :e 03 3 poles 4 Yellow(RAL10	1/D) In copper Alloy 011/P)	mat'l. Itr ecr	code n no dr	date	tolerance angles	14.5		.5 4	ojection	title	RMINA	amily L BLOC	к	RMINAL		
2p-6p ±0.15		•				X*±1*		(.XX±0.1	sc	ale			90D WI		T,END S		
7p-12p ±0.25	16 16 poles 6 Blue (RAL501						EVIN ZHO EVIN ZHO		914 914	Cì	dwg			sheet 1 of			
13p-16p ±0.35	8 Grey(RAL703						HANKE FE		914	- 21		VI	xx41x(00100			A4
	9 White(RAL110 C Green(RAL60			_		appd	SHI JUN	I 040	914	<u> </u>	type			CL	ISTOME	R Drav	ving
	C Green(RAL60	107.07		revision	A												
			index	sheet	1												

form: A4mmXLc

2

PDS: Rev :A 3

STATUS:Released

Printed: May 2842014

В

4

А

Ø1.60

X