

July 2016

MLCC with Dipped Radial Lead

Halogen-free, Automotive Grade, High Temperature Application


FA Series (NP0, X8R)

Type: Lead pitch 5.0 mm

FA28 [4.0x5.5 mm] FA24 [4.5x5.5 mm] FA26 [5.5x6.0 mm] FA20 [5.5x7.0 mm] FA22 [7.5x8.5 mm]

Lead pitch 2.5 mm

FA18 [4.0x5.5 mm] FA14 [4.5x5.5 mm] FA16 [5.5x6.0 mm] FA11 [5.5x7.0 mm]





REMINDERS FOR USING THESE PRODUCTS

Before using these products, be sure to request the delivery specifications.

SAFETY REMINDERS

Please pay sufficient attention to the warnings for safe designing when using these products.

	⚠ REMINDERS
\mathcal{C}	Do not use or store in locations where there are conditions such as gas corrosion (salt, acid, alkali, etc.).
\supset	Before soldering, be sure to preheat components. The preheating temperature should be set so that the temperature difference between the solder temperature and product temperature does not exceed 150°C.
\Box	Soldering corrections after mounting should be within the range of the conditions determined in the specifications. If overheated, a short circuit, performance deterioration, or lifespan shortening may occur.
\Box	Self heating (temperature increase) occurs when the power is turned ON, so the tolerance should be sufficient for the set thermal design.
\bigcirc	Do not use for a purpose outside of the contents regulated in the delivery specifications.
\bigcirc	The products listed on this catalog are intended for use in automotive electronic equipment under a normal operation and use condition.
	The products are not designed or warranted to meet the requirements of the applications listed below, whose performance and/or

quality require a more stringent level of safety or reliability, or whose failure, malfunction or trouble could cause serious damage to

If you intend to use the products in the applications listed below or if you have special requirements exceeding the range or conditions

(1) Aerospace/Aviation equipment

society, person or property.

(2) Transportation equipment (electric trains, ships, etc.)

set forth in the each catalog, please contact us.

- (3) Medical equipment
- (4) Power-generation control equipment
- (5) Atomic energy-related equipment
- (6) Seabed equipment
- (7) Transportation control equipment

- (8) Public information-processing equipment
- (9) Military equipment
- (10) Electric heating apparatus, burning equipment
- (11) Disaster prevention/crime prevention equipment
- (12) Safety equipment
- (13) Other applications that are not considered general-purpose applications

When designing your equipment even for automotive-purpose applications, you are kindly requested to take into consideration securing protection circuit/device or providing backup circuits in your equipment.



MLCC with Dipped Radial Lead

Product compatible with RoHS directive Halogen-free

Halogen-free, Automotive Grade, High Temperature Application

Overview of the FA Series

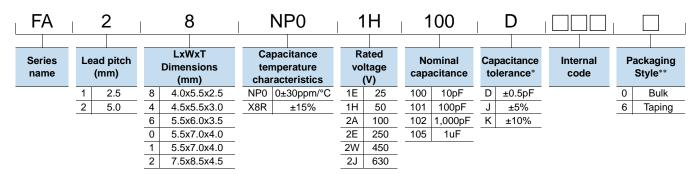
FEATURES

- A lineup with a rated voltage of 25V to 650V.
- \bigcirc Compatible with a wide capacitance range of 10pF to 4.7 μ F.
- O For guaranteed applications withstanding rigorous temperature environments of up to 150°C.
- The FA series for automotive use is AEC-Q200 compliant.

APPLICATION

- O Noise reduction measures for various motors for automotive use
- O Resonant circuits in areas such as keyless entry systems
- O Bypass capacitors such as for switching power sources, smoothing capacitors, etc.
- O Snubber circuits
- OPFC input filters

PART NUMBER CONSTRUCTION



 $^{^{\}ast}$ Applicable capacitance range: Max. 10 pF for D, over 10 pF for J and K.

OPERATING TEMPERATURE RANGE

Canacitanas temperatura	Operating temperature range*	
Capacitance temperature characteristics	Operating temperature	Storage temperature**
Characteristics	(°C)	(°C)
NP0. X8R	-55 to +150	-55 to +150

^{*} The maximum operating temperature includes capacitor self-generated heat of up to 20°C.

^{**} Applied to the TDK's standard specification products.

^{**} The storage temperature range applies to after MLCC is mounted on board.

RoHS Directive Compliant Product: See the following for more details.https://product.tdk.com/info/en/environment/rohs/index.html

O Halogen-free: Indicates that CI content is less than 900ppm, Br content is less than 900ppm, and that the total CI and Br content is less than 1500ppm.



Overview of the FA Series

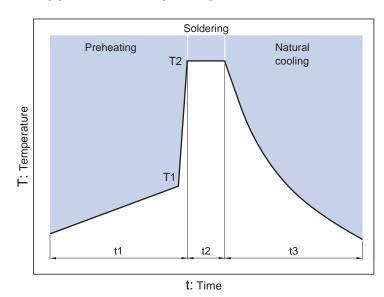
■PACKAGE QUANTITY

Tuno	Package quantity				
Туре	Taping (pieces / box)	Bulk (pieces / bag)			
FA28	2000	500			
FA24	2000	500			
FA26	2000	500			
FA20	1500	500			
FA22	1000	500			
FA18	2000	500			
FA14	2000	500			
FA16	2000	500			
FA11	1500	500			



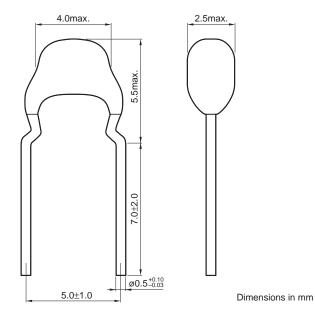
Overview of the FA Series

■ RECOMMENDED FLOW PROFILE



Preheating		Peak		Natural cooling
Temp.	Time	Temp.	Time	Time
T1	t1	T2	t2	t3
110°C min.	Over 60s.	260°C	Within 5s.	Over 60s.









■ ELECTRICAL CHARACTERISTICS

□CHARACTERISTICS SPECIFICATION TABLE

CLASS 1 (TEMPERATURE COMPENSATION)

Temperature	Capacitance	Tolerance	Rated voltage	Part No.*
characteristics	•		Edc (V)	
NP0	10pF	±0.5pF	50	FA28NP01H100DNU0 = **
NP0	15pF	±5%	50	FA28NP01H150JNU0
NP0	22pF	±5%	50	FA28NP01H220JNU0
NP0	33pF	±5%	50	FA28NP01H330JNU0
NP0	47pF	±5%	50	FA28NP01H470JNU0
NP0	68pF	±5%	50	FA28NP01H680JNU0□
NP0	100pF	±5%	50	FA28NP01H101JNU0
NP0	120pF	±5%	50	FA28NP01H121JNU0
NP0	150pF	±5%	50	FA28NP01H151JNU0
NP0	180pF	±5%	50	FA28NP01H181JNU0
NP0	220pF	±5%	50	FA28NP01H221JNU0
NP0	270pF	±5%	50	FA28NP01H271JNU0
NP0	330pF	±5%	50	FA28NP01H331JNU0
NP0	390pF	±5%	50	FA28NP01H391JNU0
NP0	470pF	±5%	50	FA28NP01H471JNU0
NP0	560pF	±5%	50	FA28NP01H561JNU0
NP0	680pF	±5%	50	FA28NP01H681JNU0
NP0	820pF	±5%	50	FA28NP01H821JNU0
NP0	1nF	±5%	50	FA28NP01H102JNU0
NP0	1.2nF	±5%	50	FA28NP01H122JNU0
NP0	1.5nF	±5%	50	FA28NP01H152JNU0
NP0	1.8nF	±5%	50	FA28NP01H182JNU0
NP0	2.2nF	±5%	50	FA28NP01H222JNU0□
NP0	2.7nF	±5%	50	FA28NP01H272JNU0
NP0	3.3nF	±5%	50	FA28NP01H332JNU0□
NP0	3.9nF	±5%	50	FA28NP01H392JNU0□
NP0	4.7nF	±5%	50	FA28NP01H472JNU0
NP0	5.6nF	±5%	50	FA28NP01H562JNU0□
NP0	6.8nF	±5%	50	FA28NP01H682JNU0
NP0	8.2nF	±5%	50	FA28NP01H822JNU0
NP0	10nF	±5%	50	FA28NP01H103JNU0
NP0	10pF	±0.5pF	100	FA28NP02A100DNU0
NP0	15pF	±5%	100	FA28NP02A150JNU0
NP0	22pF	±5%	100	FA28NP02A220JNU0
NP0	33pF	±5%	100	FA28NP02A330JNU0
NP0	47pF	±5%	100	FA28NP02A470JNU0
NP0	68pF	±5%	100	FA28NP02A680JNU0
NP0	100pF	±5%	100	FA28NP02A101JNU0
NP0	120pF	±5%	100	FA28NP02A121JNU0
NP0	150pF	±5%	100	FA28NP02A151JNU0
NP0	180pF	±5%	100	FA28NP02A181JNU0
NP0	220pF	±5%	100	FA28NP02A221JNU0
NP0	270pF	±5%	100	FA28NP02A271JNU0
NP0	330pF	±5%	100	FA28NP02A331JNU0
NP0	390pF	±5%	100	FA28NP02A391JNU0
NP0	470pF	±5%	100	FA28NP02A471JNU0
NP0	560pF	±5%	100	FA28NP02A561JNU0
NP0	680pF	±5%	100	FA28NP02A681JNU0
NP0	820pF	±5%	100	FA28NP02A821JNU0
•	3 2 0p.	±3 /0	100	I MEDINE DEMOE IDINOUL

^{*} The part numbers are TDK's standard specification products.

^{**} The " \square " of the Part Number contains the packaging symbol, 0 (Bulk packaging) or 6 (Taping packaging).



■ ELECTRICAL CHARACTERISTICS

□CHARACTERISTICS SPECIFICATION TABLE

CLASS 1 (TEMPERATURE COMPENSATION)

Temperature characteristics	Capacitance	Tolerance	Rated voltage Edc (V)	Part No.*
NP0	1nF	±5%	100	FA28NP02A102JNU0 = **
NP0	1.2nF	±5%	100	FA28NP02A122JNU0
NP0	1.5nF	±5%	100	FA28NP02A152JNU0
NP0	1.8nF	±5%	100	FA28NP02A182JNU0
NP0	2.2nF	±5%	100	FA28NP02A222JNU0
NP0	2.7nF	±5%	100	FA28NP02A272JNU0
NP0	3.3nF	±5%	100	FA28NP02A332JNU0
NP0	820pF	±5%	250	FA28NP02E821JNU0
NP0	1nF	±5%	250	FA28NP02E102JNU0
NP0	1.2nF	±5%	250	FA28NP02E122JNU0
NP0	1.5nF	±5%	250	FA28NP02E152JNU0
NP0	1.8nF	±5%	250	FA28NP02E182JNU0
NP0	2.2nF	±5%	250	FA28NP02E222JNU0

 $[\]ensuremath{^{*}}$ The part numbers are TDK's standard specification products.

^{**} The " \square " of the Part Number contains the packaging symbol, 0 (Bulk packaging) or 6 (Taping packaging).



■ ELECTRICAL CHARACTERISTICS

□CHARACTERISTICS SPECIFICATION TABLE

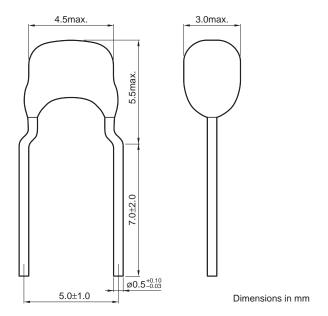
Temperature characteristics	Capacitance	Tolerance	Rated voltage Edc (V)	Part No.*
X8R	68nF	±10%	25	FA28X8R1E683KNU0 = **
X8R	100nF	±10%	25	FA28X8R1E104KNU0
X8R	150nF	±10%	25	FA28X8R1E154KRU0
X8R	220nF	±10%	25	FA28X8R1E224KRU0
X8R	1nF	±10%	50	FA28X8R1H102KNU0□
X8R	1.5nF	±10%	50	FA28X8R1H152KNU0□
X8R	2.2nF	±10%	50	FA28X8R1H222KNU0□
X8R	3.3nF	±10%	50	FA28X8R1H332KNU0□
X8R	4.7nF	±10%	50	FA28X8R1H472KNU0□
X8R	6.8nF	±10%	50	FA28X8R1H682KNU0□
X8R	10nF	±10%	50	FA28X8R1H103KNU0
X8R	15nF	±10%	50	FA28X8R1H153KNU0
X8R	22nF	±10%	50	FA28X8R1H223KNU0□
X8R	33nF	±10%	50	FA28X8R1H333KNU0□
X8R	47nF	±10%	50	FA28X8R1H473KNU0□
X8R	68nF	±10%	50	FA28X8R1H683KRU0□
X8R	100nF	±10%	50	FA28X8R1H104KRU0□
X8R	1nF	±10%	100	FA28X8R2A102KNU0
X8R	1.5nF	±10%	100	FA28X8R2A152KNU0
X8R	2.2nF	±10%	100	FA28X8R2A222KNU0
X8R	3.3nF	±10%	100	FA28X8R2A332KNU0
X8R	4.7nF	±10%	100	FA28X8R2A472KNU0
X8R	6.8nF	±10%	100	FA28X8R2A682KNU0
X8R	10nF	±10%	100	FA28X8R2A103KNU0
X8R	15nF	±10%	100	FA28X8R2A153KNU0
X8R	22nF	±10%	100	FA28X8R2A223KRU0□
X8R	33nF	±10%	100	FA28X8R2A333KRU0□

 $^{^{\}star}$ The part numbers are TDK's standard specification products.

^{**} The " \square " of the Part Number contains the packaging symbol, 0 (Bulk packaging) or 6 (Taping packaging).



FA24 Type







FA24 Type

■ ELECTRICAL CHARACTERISTICS

□CHARACTERISTICS SPECIFICATION TABLE

CLASS 1 (TEMPERATURE COMPENSATION)

NPO 15nF ±5% 50 FA24NP01H153JNU0□** NPO 22nF ±5% 50 FA24NP01H223JNU0□ NPO 33nF ±5% 50 FA24NP01H333JNU0□ NPO 3.9nF ±5% 100 FA24NP02A392JNU0□ NPO 4.7nF ±5% 100 FA24NP02A472JNU0□ NPO 5.6nF ±5% 100 FA24NP02A562JNU0□	
NP0 33nF ±5% 50 FA24NP01H333JNU0□ NP0 3.9nF ±5% 100 FA24NP02A392JNU0□ NP0 4.7nF ±5% 100 FA24NP02A472JNU0□	
NP0 3.9nF ±5% 100 FA24NP02A392JNU0□ NP0 4.7nF ±5% 100 FA24NP02A472JNU0□	
NP0 4.7nF ±5% 100 FA24NP02A472JNU0□	
2000 1000 1000 1000 1000 1000 1000 1000	
NP0 5.6nF ±5% 100 F∆24NP02A562 INI IO□	
5 1/0 1/0 1/0 1/0 1/0 1/0 1/0 1/0 1/0 1/0	
NP0 6.8nF ±5% 100 FA24NP02A682JNU0□	
NP0 8.2nF ±5% 100 FA24NP02A822JNU0□	
NP0 10nF ±5% 100 FA24NP02A103JNU0□	
NP0 3.3nF ±5% 250 FA24NP02E332JNU0□	
NP0 3.9nF ±5% 250 FA24NP02E392JNU0	
NP0 4.7nF ±5% 250 FA24NP02E472JNU0□	
NP0 5.6nF ±5% 250 FA24NP02E562JNU0□	
NP0 6.8nF ±5% 250 FA24NP02E682JNU0□	
NP0 8.2nF ±5% 250 FA24NP02E822JNU0□	
NP0 10nF ±5% 250 FA24NP02E103JNU0□	
NP0 100pF ±5% 450 FA24NP02W101JNU0□	
NP0 120pF ±5% 450 FA24NP02W121JNU0□	
NP0 150pF ±5% 450 FA24NP02W151JNU0□	
NP0 180pF ±5% 450 FA24NP02W181JNU0□	
NP0 220pF ±5% 450 FA24NP02W221JNU0□	
NP0 270pF ±5% 450 FA24NP02W271JNU0□	
NP0 330pF ±5% 450 FA24NP02W331JNU0□	
NP0 390pF ±5% 450 FA24NP02W391JNU0□	
NP0 470pF ±5% 450 FA24NP02W471JNU0□	
NP0 560pF ±5% 450 FA24NP02W561JNU0□	
NP0 680pF ±5% 450 FA24NP02W681JNU0□	
NP0 820pF ±5% 450 FA24NP02W821JNU0□	
NP0 1nF ±5% 450 FA24NP02W102JNU0□	
NP0 1.2nF ±5% 450 FA24NP02W122JNU0□	
NP0 1.5nF ±5% 450 FA24NP02W152JNU0□	
NP0 1.8nF ±5% 450 FA24NP02W182JNU0□	
NP0 2.2nF ±5% 450 FA24NP02W222JNU0□	
NP0 2.7nF ±5% 450 FA24NP02W272JNU0□	
NP0 3.3nF ±5% 450 FA24NP02W332JNU0□	
NP0 3.9nF ±5% 450 FA24NP02W392JNU0□	
NP0 4.7nF ±5% 450 FA24NP02W472JNU0□	
NP0 5.6nF ±5% 450 FA24NP02W562JNU0□	

 $[\]ensuremath{^{\star}}$ The part numbers are TDK's standard specification products.

Temperature characteristics	Capacitance	Tolerance	Rated voltage Edc (V)	Part No.*
X8R	150nF	±10%	25	FA24X8R1E154KNU0 =**
X8R	220nF	±10%	25	FA24X8R1E224KNU0
X8R	330nF	±10%	25	FA24X8R1E334KNU0□
X8R	470nF	±10%	25	FA24X8R1E474KRU0
X8R	68nF	±10%	50	FA24X8R1H683KNU0
X8R	100nF	±10%	50	FA24X8R1H104KNU0
X8R	150nF	±10%	50	FA24X8R1H154KRU0□
X8R	220nF	±10%	50	FA24X8R1H224KRU0□
X8R	22nF	±10%	100	FA24X8R2A223KNU0
X8R	47nF	±10%	100	FA24X8R2A473KRU0□
X8R	68nF	±10%	100	FA24X8R2A683KRU0□

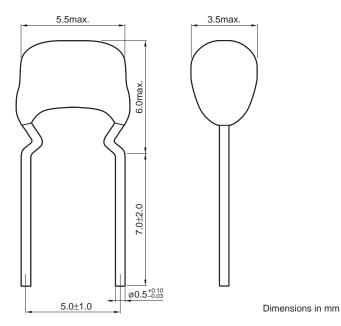
^{*} The part numbers are TDK's standard specification products.

^{**} The " \square " of the Part Number contains the packaging symbol, 0 (Bulk packaging) or 6 (Taping packaging).

^{**} The " \square " of the Part Number contains the packaging symbol, 0 (Bulk packaging) or 6 (Taping packaging).



FA26 Type







FA26 Type

■ ELECTRICAL CHARACTERISTICS

□CHARACTERISTICS SPECIFICATION TABLE

CLASS 1 (TEMPERATURE COMPENSATION)

Temperature characteristics	Capacitance	Tolerance	Rated voltage Edc (V)	Part No.*
NP0	47nF	±5%	50	FA26NP01H473JNU0 = **
NP0	68nF	±5%	50	FA26NP01H683JNU0
NP0	100nF	±5%	50	FA26NP01H104JNU0
NP0	15nF	±5%	100	FA26NP02A153JNU0
NP0	22nF	±5%	100	FA26NP02A223JNU0
NP0	33nF	±5%	100	FA26NP02A333JNU0
NP0	15nF	±5%	250	FA26NP02E153JNU0
NP0	22nF	±5%	250	FA26NP02E223JNU0
NP0	6.8nF	±5%	450	FA26NP02W682JNU0
NP0	8.2nF	±5%	450	FA26NP02W822JNU0
NP0	10nF	±5%	450	FA26NP02W103JNU0
NP0	15nF	±5%	450	FA26NP02W153JNU0
NP0	3.9nF	±5%	630	FA26NP02J392JNU0
NP0	4.7nF	±5%	630	FA26NP02J472JNU0
NP0	5.6nF	±5%	630	FA26NP02J562JNU0
NP0	6.8nF	±5%	630	FA26NP02J682JNU0
NP0	8.2nF	±5%	630	FA26NP02J822JNU0
NP0	10nF	±5%	630	FA26NP02J103JNU0□

^{*} The part numbers are TDK's standard specification products.

Temperature characteristics	Capacitance	Tolerance	Rated voltage Edc (V)	Part No.*
X8R	470nF	±10%	25	FA26X8R1E474KNU0 =**
X8R	680nF	±10%	25	FA26X8R1E684KNU0
X8R	1uF	±10%	25	FA26X8R1E105KNU0□
X8R	1.5uF	±10%	25	FA26X8R1E155KRU0□
X8R	2.2uF	±10%	25	FA26X8R1E225KRU0□
X8R	150nF	±10%	50	FA26X8R1H154KNU0□
X8R	220nF	±10%	50	FA26X8R1H224KNU0
X8R	330nF	±10%	50	FA26X8R1H334KNU0□
X8R	470nF	±10%	50	FA26X8R1H474KNU0
X8R	680nF	±10%	50	FA26X8R1H684KRU0□
X8R	1uF	±10%	50	FA26X8R1H105KRU0□
X8R	33nF	±10%	100	FA26X8R2A333KNU0
X8R	47nF	±10%	100	FA26X8R2A473KNU0
X8R	68nF	±10%	100	FA26X8R2A683KNU0
X8R	100nF	±10%	100	FA26X8R2A104KNU0
X8R	150nF	±10%	100	FA26X8R2A154KNU0
X8R	220nF	±10%	100	FA26X8R2A224KRU0
X8R	330nF	±10%	100	FA26X8R2A334KRU0□

^{*} The part numbers are TDK's standard specification products.

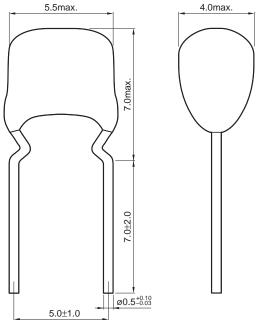
^{**} The " \square " of the Part Number contains the packaging symbol, 0 (Bulk packaging) or 6 (Taping packaging).

^{**} The " \square " of the Part Number contains the packaging symbol, 0 (Bulk packaging) or 6 (Taping packaging).



FA20 Type

■SHAPE & DIMENSIONS





Dimensions in mm



FA20 Type

■ ELECTRICAL CHARACTERISTICS

□CHARACTERISTICS SPECIFICATION TABLE

CLASS 1 (TEMPERATURE COMPENSATION)

Temperature characteristics	Capacitance	Tolerance	Rated voltage Edc (V)	Part No.*
NP0	47nF	±5%	100	FA20NP02A473JNU0 = **
NP0	68nF	±5%	100	FA20NP02A683JNU0
NP0	33nF	±5%	250	FA20NP02E333JNU0
NP0	47nF	±5%	250	FA20NP02E473JNU0
NP0	22nF	±5%	450	FA20NP02W223JNU0
NP0	33nF	±5%	450	FA20NP02W333JNU0
NP0	15nF	±5%	630	FA20NP02J153JNU0
NP0	22nF	±5%	630	FA20NP02J223JNU0
NP0	33nF	±5%	630	FA20NP02J333JNU0

^{*} The part numbers are TDK's standard specification products.

Temperature characteristics	Capacitance	Tolerance	Rated voltage Edc (V)	Part No.*
X8R	1.5uF	±10%	25	FA20X8R1E155KNU0 = **
X8R	2.2uF	±10%	25	FA20X8R1E225KNU0□
X8R	3.3uF	±10%	25	FA20X8R1E335KNU0□
X8R	4.7uF	±10%	25	FA20X8R1E475KRU0
X8R	470nF	±10%	100	FA20X8R2A474KRU0
X8R	680nF	±10%	100	FA20X8R2A684KRU0

^{*} The part numbers are TDK's standard specification products.

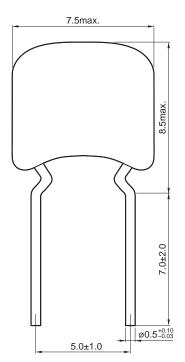
^{**} The " \square " of the Part Number contains the packaging symbol, 0 (Bulk packaging) or 6 (Taping packaging).


^{**} The " \square " of the Part Number contains the packaging symbol, 0 (Bulk packaging) or 6 (Taping packaging).



FA22 Type

■SHAPE & DIMENSIONS







Dimensions in mm



FA22 Type

■ ELECTRICAL CHARACTERISTICS

□CHARACTERISTICS SPECIFICATION TABLE

CLASS 1 (TEMPERATURE COMPENSATION)

Temperature characteristics	Capacitance	Tolerance	Rated voltage Edc (V)	Part No.*
NP0	150nF	±5%	50	FA22NP01H154JNU0 = **
NP0	220nF	±5%	50	FA22NP01H224JNU0
NP0	100nF	±5%	100	FA22NP02A104JNU0
NP0	68nF	±5%	250	FA22NP02E683JRU0
NP0	100nF	±5%	250	FA22NP02E104JRU0□
NP0	47nF	±5%	450	FA22NP02W473JNU0
NP0	68nF	±5%	450	FA22NP02W683JNU0
NP0	47nF	±5%	630	FA22NP02J473JNU0□

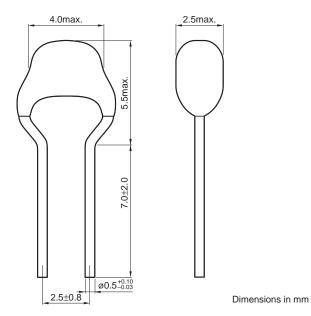
^{*} The part numbers are TDK's standard specification products.

^{**} The "

" of the Part Number contains the packaging symbol, 0 (Bulk packaging) or 6 (Taping packaging).



FA18 Type







FA18 Type

■ ELECTRICAL CHARACTERISTICS

□CHARACTERISTICS SPECIFICATION TABLE

CLASS 1 (TEMPERATURE COMPENSATION)

Temperature characteristics	Capacitance	Tolerance	Rated voltage Edc (V)	Part No.*
NP0	10pF	±0.5pF	50	FA18NP01H100DNU0 =**
NP0	15pF	±5%	50	FA18NP01H150JNU0
NP0	22pF	±5%	50	FA18NP01H220JNU0
NP0	33pF	±5%	50	FA18NP01H330JNU0
NP0	47pF	±5%	50	FA18NP01H470JNU0
NP0	68pF	±5%	50	FA18NP01H680JNU0
NP0	100pF	±5%	50	FA18NP01H101JNU0
NP0	120pF	±5%	50	FA18NP01H121JNU0
NP0	150pF	±5%	50	FA18NP01H151JNU0
NP0	180pF	±5%	50	FA18NP01H181JNU0
NP0	220pF	±5%	50	FA18NP01H221JNU0
NP0	270pF	±5%	50	FA18NP01H271JNU0
NP0	330pF	±5%	50	FA18NP01H331JNU0
NP0	390pF	±5%	50	FA18NP01H391JNU0
NP0	470pF	±5%	50	FA18NP01H471JNU0
NP0	560pF	±5%	50	FA18NP01H561JNU0
NP0	680pF	±5%	50	FA18NP01H681JNU0
NP0	820pF	±5%	50	FA18NP01H821JNU0
NP0	1nF	±5%	50	FA18NP01H102JNU0
NP0	1.2nF	±5%	50	FA18NP01H122JNU0
NP0	1.5nF	±5%	50	FA18NP01H152JNU0
NP0	1.8nF	±5%	50	FA18NP01H182JNU0
NP0	2.2nF	±5%	50	FA18NP01H1623N00
NP0	2.7nF	±5%	50	FA18NP01H272JNU0
NP0	3.3nF	±5%	50	FA18NP01H332JNU0
NP0	3.9nF	±5% ±5%	50	FA18NP01H392JNU0
NP0	4.7nF	±5% ±5%	50	FA18NP01H472JNU0
NP0	5.6nF	±5% ±5%	50	
NP0	6.8nF	±5% ±5%	50	FA18NP01H562JNU0
NP0	8.2nF	±5% ±5%	50	FA18NP01H682JNU0
NP0	10nF	±5% ±5%	50	FA18NP01H822JNU0
NP0	10pF	±5% ±0.5pF	100	FA18NP01H103JNU0
NP0	15pF		100	FA18NP02A150DNU0
NP0	22pF	±5% ±5%	100	FA18NP02A150JNU0
NP0	33pF		100	FA18NP02A220JNU0
NP0	47pF	±5%	100	FA18NP02A330JNU0
NP0	68pF	±5%	100	FA18NP02A470JNU0
NP0		±5%		FA18NP02A680JNU0
	100pF	±5%	100	FA18NP02A101JNU0
NP0	120pF	±5%	100	FA18NP02A121JNU0
NP0 NP0	150pF 180pF	±5%	100 100	FA18NP02A151JNU0
		±5%		FA18NP02A181JNU0
NP0	220pF	±5%	100	FA18NP02A221JNU0
NP0	270pF	±5%	100	FA18NP02A271JNU0
NP0	330pF	±5%	100	FA18NP02A331JNU0
NP0	390pF	±5%	100	FA18NP02A391JNU0
NP0	470pF	±5%	100	FA18NP02A471JNU0
NP0	560pF	±5%	100	FA18NP02A561JNU0
NP0	680pF	±5%	100	FA18NP02A681JNU0
NP0	820pF	±5%	100	FA18NP02A821JNU0
NP0	1nF	±5%	100	FA18NP02A102JNU0
NP0	1.2nF	±5%	100	FA18NP02A122JNU0
NP0	1.5nF	±5%	100	FA18NP02A152JNU0
NP0	1.8nF	±5%	100	FA18NP02A182JNU0
NP0	2.2nF	±5%	100	FA18NP02A222JNU0
NP0	2.7nF	±5%	100	FA18NP02A272JNU0
NP0	3.3nF	±5%	100	FA18NP02A332JNU0

 $^{^{\}star}$ The part numbers are TDK's standard specification products.

^{**} The " \square " of the Part Number contains the packaging symbol, 0 (Bulk packaging) or 6 (Taping packaging).



FA18 Type

■ ELECTRICAL CHARACTERISTICS

□CHARACTERISTICS SPECIFICATION TABLE

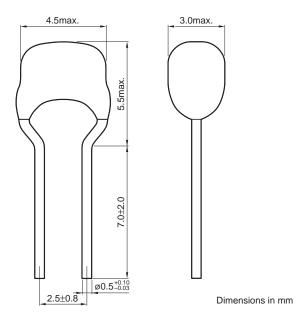
Temperature characteristics	Capacitance	Tolerance	Rated voltage Edc (V)	Part No.*
X8R	68nF	±10%	25	FA18X8R1E683KNU0 = **
X8R	100nF	±10%	25	FA18X8R1E104KNU0□
X8R	150nF	±10%	25	FA18X8R1E154KRU0
X8R	220nF	±10%	25	FA18X8R1E224KRU0□
X8R	1nF	±10%	50	FA18X8R1H102KNU0□
X8R	1.5nF	±10%	50	FA18X8R1H152KNU0□
X8R	2.2nF	±10%	50	FA18X8R1H222KNU0
X8R	3.3nF	±10%	50	FA18X8R1H332KNU0□
X8R	4.7nF	±10%	50	FA18X8R1H472KNU0
X8R	6.8nF	±10%	50	FA18X8R1H682KNU0□
X8R	10nF	±10%	50	FA18X8R1H103KNU0□
X8R	15nF	±10%	50	FA18X8R1H153KNU0□
X8R	22nF	±10%	50	FA18X8R1H223KNU0□
X8R	33nF	±10%	50	FA18X8R1H333KNU0□
X8R	47nF	±10%	50	FA18X8R1H473KNU0□
X8R	68nF	±10%	50	FA18X8R1H683KRU0□
X8R	100nF	±10%	50	FA18X8R1H104KRU0□
X8R	1nF	±10%	100	FA18X8R2A102KNU0
X8R	1.5nF	±10%	100	FA18X8R2A152KNU0
X8R	2.2nF	±10%	100	FA18X8R2A222KNU0□
X8R	3.3nF	±10%	100	FA18X8R2A332KNU0□
X8R	4.7nF	±10%	100	FA18X8R2A472KNU0□
X8R	6.8nF	±10%	100	FA18X8R2A682KNU0□
X8R	10nF	±10%	100	FA18X8R2A103KNU0
X8R	15nF	±10%	100	FA18X8R2A153KNU0
X8R	22nF	±10%	100	FA18X8R2A223KRU0□
X8R	33nF	±10%	100	FA18X8R2A333KRU0□

^{*} The part numbers are TDK's standard specification products.

^{**} The " \square " of the Part Number contains the packaging symbol, 0 (Bulk packaging) or 6 (Taping packaging).



FA14 Type







FA14 Type

■ ELECTRICAL CHARACTERISTICS

□CHARACTERISTICS SPECIFICATION TABLE

CLASS 1 (TEMPERATURE COMPENSATION)

Temperature characteristics	Capacitance	Tolerance	Rated voltage Edc (V)	Part No.*
NP0	15nF	±5%	50	FA14NP01H153JNU0 = **
NP0	22nF	±5%	50	FA14NP01H223JNU0□
NP0	33nF	±5%	50	FA14NP01H333JNU0□
NP0	3.9nF	±5%	100	FA14NP02A392JNU0
NP0	4.7nF	±5%	100	FA14NP02A472JNU0
NP0	5.6nF	±5%	100	FA14NP02A562JNU0
NP0	6.8nF	±5%	100	FA14NP02A682JNU0
NP0	8.2nF	±5%	100	FA14NP02A822JNU0
NP0	10nF	±5%	100	FA14NP02A103JNU0

^{*} The part numbers are TDK's standard specification products.

Temperature characteristics	Capacitance	Tolerance	Rated voltage Edc (V)	Part No.*
X8R	150nF	±10%	25	FA14X8R1E154KNU0 = **
X8R	220nF	±10%	25	FA14X8R1E224KNU0□
X8R	330nF	±10%	25	FA14X8R1E334KNU0□
X8R	470nF	±10%	25	FA14X8R1E474KRU0□
X8R	68nF	±10%	50	FA14X8R1H683KNU0□
X8R	100nF	±10%	50	FA14X8R1H104KNU0□
X8R	150nF	±10%	50	FA14X8R1H154KRU0□
X8R	220nF	±10%	50	FA14X8R1H224KRU0□
X8R	22nF	±10%	100	FA14X8R2A223KNU0□
X8R	47nF	±10%	100	FA14X8R2A473KRU0□
X8R	68nF	±10%	100	FA14X8R2A683KRU0□

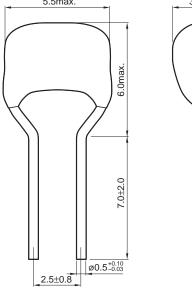
 $[\]ensuremath{^{*}}$ The part numbers are TDK's standard specification products.


^{**} The " \square " of the Part Number contains the packaging symbol, 0 (Bulk packaging) or 6 (Taping packaging).

^{**} The " \square " of the Part Number contains the packaging symbol, 0 (Bulk packaging) or 6 (Taping packaging).



FA16 Type









FA16 Type

■ ELECTRICAL CHARACTERISTICS

□CHARACTERISTICS SPECIFICATION TABLE

CLASS 1 (TEMPERATURE COMPENSATION)

Temperature characteristics	Capacitance	Tolerance	Rated voltage Edc (V)	Part No.*
NP0	47nF	±5%	50	FA16NP01H473JNU0 = **
NP0	68nF	±5%	50	FA16NP01H683JNU0
NP0	100nF	±5%	50	FA16NP01H104JNU0
NP0	15nF	±5%	100	FA16NP02A153JNU0
NP0	22nF	±5%	100	FA16NP02A223JNU0
NP0	33nF	±5%	100	FA16NP02A333JNU0

^{*} The part numbers are TDK's standard specification products.

Temperature characteristics	Capacitance	Tolerance	Rated voltage Edc (V)	Part No.*
X8R	470nF	±10%	25	FA16X8R1E474KNU0 = **
X8R	680nF	±10%	25	FA16X8R1E684KNU0□
X8R	1uF	±10%	25	FA16X8R1E105KNU0□
X8R	1.5uF	±10%	25	FA16X8R1E155KRU0□
X8R	2.2uF	±10%	25	FA16X8R1E225KRU0□
X8R	150nF	±10%	50	FA16X8R1H154KNU0
X8R	220nF	±10%	50	FA16X8R1H224KNU0□
X8R	330nF	±10%	50	FA16X8R1H334KNU0□
X8R	470nF	±10%	50	FA16X8R1H474KNU0
X8R	680nF	±10%	50	FA16X8R1H684KRU0□
X8R	1uF	±10%	50	FA16X8R1H105KRU0□
X8R	33nF	±10%	100	FA16X8R2A333KNU0□
X8R	47nF	±10%	100	FA16X8R2A473KNU0□
X8R	68nF	±10%	100	FA16X8R2A683KNU0
X8R	100nF	±10%	100	FA16X8R2A104KNU0
X8R	150nF	±10%	100	FA16X8R2A154KNU0
X8R	220nF	±10%	100	FA16X8R2A224KRU0□
X8R	330nF	±10%	100	FA16X8R2A334KRU0

^{*} The part numbers are TDK's standard specification products.

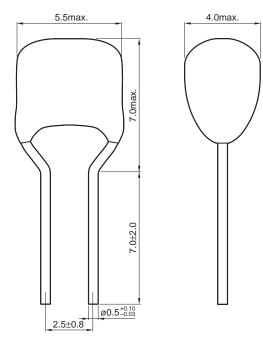
^{**} The " \square " of the Part Number contains the packaging symbol, 0 (Bulk packaging) or 6 (Taping packaging).

^{**} The " \square " of the Part Number contains the packaging symbol, 0 (Bulk packaging) or 6 (Taping packaging).



FA11 Type

■SHAPE & DIMENSIONS





Dimensions in mm



FA11 Type

■ ELECTRICAL CHARACTERISTICS

□CHARACTERISTICS SPECIFICATION TABLE

CLASS 1 (TEMPERATURE COMPENSATION)

Temperature characteristics	Capacitance	Tolerance	Rated voltage Edc (V)	Part No.*
NP0	47nF	±5%	100	FA11NP02A473JNU0 = **
NP0	68nF	±5%	100	FA11NP02A683JNU0

^{*} The part numbers are TDK's standard specification products.

Temperature characteristics	Capacitance	Tolerance	Rated voltage Edc (V)	Part No.*
X8R	1.5uF	±10%	25	FA11X8R1E155KNU0 =**
X8R	2.2uF	±10%	25	FA11X8R1E225KNU0□
X8R	3.3uF	±10%	25	FA11X8R1E335KNU0□
X8R	4.7uF	±10%	25	FA11X8R1E475KRU0□
X8R	470nF	±10%	100	FA11X8R2A474KRU0□
X8R	680nF	±10%	100	FA11X8R2A684KRU0□

^{*} The part numbers are TDK's standard specification products.

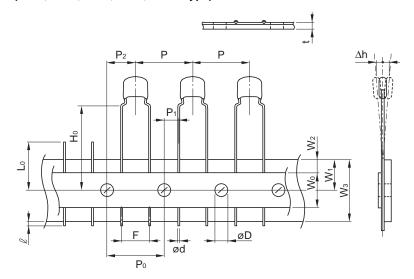
^{**} The " \square " of the Part Number contains the packaging symbol, 0 (Bulk packaging) or 6 (Taping packaging).

^{**} The " \square " of the Part Number contains the packaging symbol, 0 (Bulk packaging) or 6 (Taping packaging).

Packaging Style

TAPING DIMENSIONS

□Lead pitch 5.0 mm (FA28, FA24, FA26, FA20, FA22 Type)



☐Lead pitch 2.5 mm	
(FA18, FA14, FA16, FA11 Type)	

Cumahad	Dimensions (mm)
Symbol	Dimensions (mm)
Р	12.7±1.0
P0*1	12.7±0.3
P ₁	3.85±0.7
P ₂	6.35±1.3
W ₀	12.0±1.0
W ₁	9.0±0.5
W2*2	3.0max.
W ₃	18.0+1.0, -0.5
H ₀	16.0±0.5
l	1.0max.
t	0.6±0.2
L0*3	11.0max.
F	5.0+0.8
ød	ø0.5+0.1, -0.03
øD	ø4.0±0.2
Δh	0±2

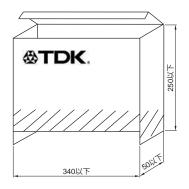
- *1 Accumulated pitch tolerance shall be ±2mm for 20 pitches.
- *2 Adhesive tape shall not stick out from carrier tape.
- *3 The number of consecutive gaps in the product shall be three or less.

-	
9	Δh

Symbol	Dimensions (mm)
P	12.7±1.0
P0*1	12.7±0.3
P ₁	5.1±0.7
P ₂	6.35±1.3
Wo	12.0±1.0
W ₁	9.0±0.5
W2*2	3.0max.
Wз	18.0+1.0, -0.5
H ₀	16.0±0.5
l	1.0max.
$\frac{\ell}{t}$	0.6±0.2
L ₀ *3	11.0max.
F	2.5+0.5
ød	ø0.5+0.1, −0.03
øD	ø4.0±0.2
Δh	0±2
*1 A	detect with the consequence of the

- *1 Accumulated pitch tolerance shall be ±2mm for 20 pitches.
- *2 Adhesive tape shall not stick out from carrier tape.
- *3 The number of consecutive gaps in the product shall be three or less.

■ AMMO PACK INNER BOX SIZE



Dimensions in mm

A Please be sure to request delivery specifications that provide further details on the features and specifications of the products for proper and safe use. Please note that the contents may change without any prior notice due to reasons such as upgrading.