

Please be informed that the data shown in this PDF Document is generated from our Online Catalog. Please find the complete data in the user's documentation. Our General Terms of Use for Downloads are valid (http://phoenixcontact.com/download)



Sensor/Actuator cable, 3-position, PVC, Black RAL 9005, free cable end, on Valve connector BI (11 mm), with 1 LED, connected with Varistor, Cable length: 1.5 m

#### **Product Features**

- ☑ Easy and safe: 100% electrically tested plug-in components
- Robust valve connector with varistor as protective circuit
- ☑ Convenient: increased machine availability thanks to quick and easy diagnostics

 $\checkmark$ 



# Key commercial data

Packing unit	1 pc
Custom tariff number	85444290
Country of origin	Poland

## Technical data

#### **Dimensions**

Length of cable	1.5 m
-----------------	-------

#### Ambient conditions

Ambient temperature (operation)	-20 °C 85 °C (valve plug)
Degree of protection	IP65
	IP67

#### General

Rated current at 40°C	4 A
Rated voltage	24 V
Number of positions	3
Contact resistance	$\leq 5~\text{m}\Omega$
Insulation resistance	≥ 100 MΩ



# Technical data

#### General

Status display	1 LED
Protective circuit/component	Varistor
Surge voltage category	III
Pollution degree	3

# Material

Inflammability class according to UL 94	V0
Valve plug contact material	CuSn
Valve plug contact surface material	Sn
Valve plug contact insert material	PA 66
Material housing valve plug	TPU
Sealing material	TPU (Seal molded)

#### Cable

Cable type	PVC black
Cable type (abbreviation)	PVC
Cable abbreviation	LiYY
UL AWM style	2464
Conductor cross section	3x 0.5 mm²
AWG signal line	20
Conductor structure signal line	16x 0.20 mm
Core diameter including insulation	1.5 mm ±0.05 mm
Wire colors	black 1, black 2, green/yellow
Overall twist	3 wires, twisted
External sheath, color	Black RAL 9005
External cable diameter D	4.8 mm ±0.2 mm
Minimum bending radius, fixed installation	5 x D
Outer sheath, material	PVC
Material conductor insulation	PVC
Conductor material	Bare Cu litz wires
Insulation resistance	$\geq 20 \ M\Omega^* km$
Conductor resistance	39 Ω/km (at 20 °C)
Nominal voltage, cable	300 V
Test voltage, cable	1200 V
Flame resistance	DIN VDE 0482
	DIN EN 50265-2-1
Resistance to oil	Almost oil-resistant
Ambient temperature (operation)	-40 °C 80 °C (cable, fixed installation)



# Technical data

#### Cable

-5 °C 80 °C (cable, flexible installation)

# Classifications

## eCl@ss

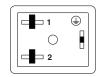
eCl@ss 5.1	27061801
eCl@ss 6.0	27061801

## **ETIM**

ETIM 5.0	EC001855

# Drawings

#### Schematic diagram



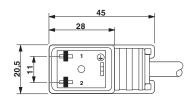
Valve connector pin assignment, type BI

#### Cable cross section

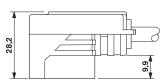


#### PVC black [PVC]

Dimensional drawing



## Dimensional drawing



Valve connector, type BI, side view

Valve connector, type BI



# Circuit diagram BK 2 BK 1 GNYE (PE)

Contact assignment of the valve plug

Phoenix Contact 2015 © - all rights reserved http://www.phoenixcontact.com