

June 2015

Multilayer Band Pass Filter (Balance Output Type) For 2400–2500MHz

DEA212450BT-7031A1

2.0x1.5mm

* Dimensions Code JIS

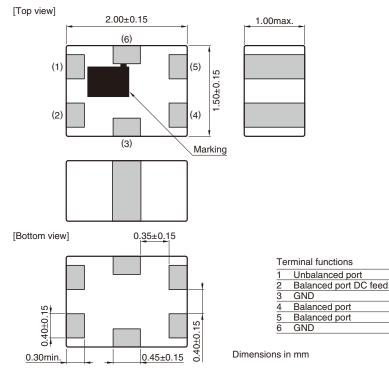
Conformity to RoHS Directive

Multilayer Band Pass Filter (Balance Output Type)

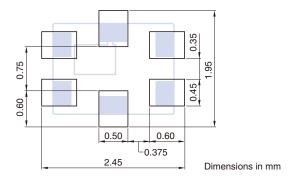
For 2400-2500MHz

DEA212450BT-7031A1

SHAPES AND DIMENSIONS



RECOMMENDED LAND PATTERN



O RoHS Directive Compliant Product: See the following for more details related to RoHS Directive compliant products. http://product.tdk.com/en/environment/rohs/

All specifications are subject to change without notice.

[•] Before using these products, be sure to request the delivery specifications.

DEA212450BT-7031A1

ELECTRICAL CHARACTERISTICS

Item	Frequency Range Min. (MHz)		Тур.	Max.
Unbalanced Port Characteristic Impedance (Ω)			50 (Nominal)	
Balanced Port Characteristic Impedance (Ω)			50 (Nominal)	
Insertion Loss (dP)	2400 to 2500	—	—	2.7
Insertion Loss (dB)	2400 to 2500	—	—	3.0 (-30 to +85°C)
	DC to 915	34	40	—
	1570 to 1580	30	36	—
	1710 to 1850	33	37	—
Attenuation (dB)	1850 to 1910	37	42	—
Alteridation (db)	1920 to 1990	27	32	—
	2110 to 2170	10	14	—
	4800 to 5000	15	18	—
	7200 to 7500	20	40	—
Return Loss at Unbalanced Port (dB)	2400 to 2500	10	—	_
Return Loss at Balanced Port (dB)	2400 to 2500	10	—	_
Phase Balance (deg.)	2400 to 2500	165	—	195
Amplitude Balance (dB)	2400 to 2500	-1.5	<u> </u>	1.5

• Ta: +25±5°C

TEMPERATURE RANGE

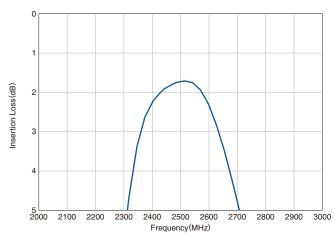
Operating temperature	Storage temperature		
(° C)	(°C)		
-30 to +85	-30 to +85		

All specifications are subject to change without notice. Before using these products, be sure to request the delivery specifications.

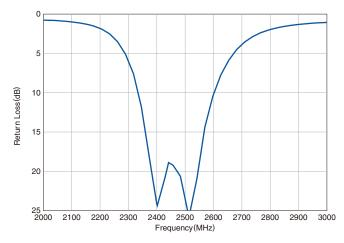
DEA212450BT-7031A1

FREQUENCY CHARACTERISTICS

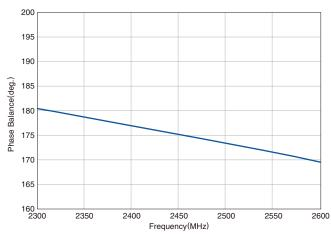
□SDS21 INSERTION LOSS

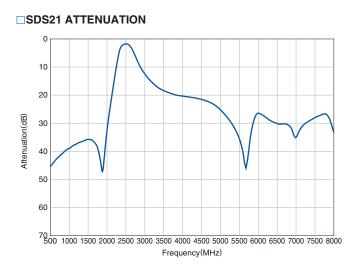


SSS11 INPUT RETURN LOSS

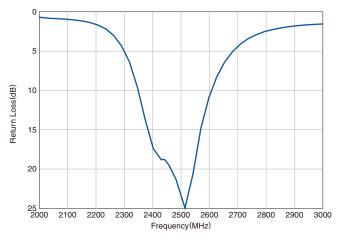




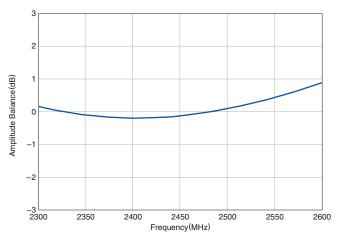




□SDD22 OUTPUT RETURN LOSS



AMPLITUDE BALANCE

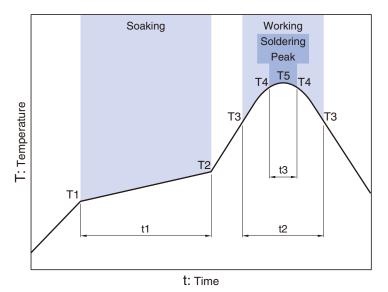


• All specifications are subject to change without notice.

• Before using these products, be sure to request the delivery specifications.

DEA212450BT-7031A1

RECOMMENDED REFLOW PROFILE



Soaking			Working		Soldering Peak	Soldering Peak		
Temp.		Time	Temp.	Time	Temp.	Time	Temp.	
T1	T2	t1	Т3	t2	T4	t3	T5	
150°C	180°C	60 to 120s	230°C	more than 30s	247 to 253°C	within 10s	260°C max.	

All specifications are subject to change without notice. Before using these products, be sure to request the delivery specifications.

REMINDERS FOR USING THESE PRODUCTS

Before using these products, be sure to request the delivery specifications.

SAFETY REMINDERS

Please pay sufficient attention to the warnings for safe designing when using these products.

⚠ REMINDERS

The products listed on this catalog are intended for use in general electronic equipment (AV equipment, telecommunications equipment, home appliances, amusement equipment, computer equipment, personal equipment, office equipment, measurement equipment, industrial robots) under a normal operation and use condition.

The products are not designed or warranted to meet the requirements of the applications listed below, whose performance and/or quality require a more stringent level of safety or reliability, or whose failure, malfunction or trouble could cause serious damage to society, person or property.

Please understand that we are not responsible for any damage or liability caused by use of the products in any of the applications below or for any other use exceeding the range or conditions set forth in this catalog.

- (1) Aerospace/Aviation equipment
- (2) Transportation equipment (cars, electric trains, ships, etc.)
- (3) Medical equipment
- (4) Power-generation control equipment
- (5) Atomic energy-related equipment
- (6) Seabed equipment
- (7) Transportation control equipment

- (8) Public information-processing equipment
- (9) Military equipment
- (10) Electric heating apparatus, burning equipment
- (11) Disaster prevention/crime prevention equipment
- (12) Safety equipment
- (13) Other applications that are not considered general-purpose applications

When using this product in general-purpose applications, you are kindly requested to take into consideration securing protection circuit/ equipment or providing backup circuits, etc., to ensure higher safety.

• All specifications are subject to change without notice.

[•] Before using these products, be sure to request the delivery specifications.