

# SAW Filters for Infrastructure Systems

## Series/Type: B3684

The following products presented in this data sheet are being withdrawn.

Ordering Code	Substitute Product	Date of Withdrawal	Deadline Last Orders	Last Shipments
B39391B3684U310		2008-02-07	2008-07-31	2008-10-31

For further information please contact your nearest EPCOS sales office, which will also support you in selecting a suitable substitute. The addresses of our worldwide sales network are presented at www.epcos.com/sales.



#### SAW Components

• Usable bandwidth 5 MHz

• Low-loss filter (WBN) for Trunked Radio

No matching required for operation at 50 Ω

• Package for Surface Mounted Technology

• Hermetically sealed ceramic package

### B3684 387,5 MHz

Low-Loss Filter Data Sheet

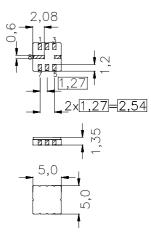
Features

(SMT)

Terminals

Gold-plated

#### Ceramic package QCC8C

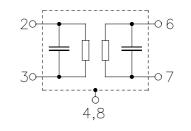


#### Dimensions in mm, approx. weight 0,1 g

#### Pin configuration

0	
2	Input
3	Input ground
6	Output
7	Output ground
1, 5	Ground

1, 5Ground4, 8Case ground



Туре	Ordering code	Marking and Package according to	Packing according to
B3684	B39391-B3684-U310	C61157-A7-A56	F61064-V8070-Z000

Electrostatic Sensitive Device (ESD)

#### **Maximum ratings**

Operable temperature range	Т	- 25/+ 75	°C	
Storage temperature range	T <sub>stg</sub>	- 40/+ 85	°C	
DC voltage	V <sub>DC</sub>	0	V	
Source power	Ps	10	dBm	source impedance 50 $\Omega$

Oct 17, 2000



SAW Components	B3684
Low-Loss Filter	387,5 MHz
Data Sheet	

#### Characteristics

.....

Operating temperature:	T = +15 +35 °C
Terminating source impedance:	$Z_{\rm S} = 50 \ \Omega$
Terminating load impedance:	$Z_{\rm L} = 50 \ \Omega$

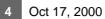
		min.	typ.	max.	
Nominal frequency	f <sub>N</sub>		387,5	_	MHz
Maximum insertion attenuation	$\alpha_{max}$				
385,0 MHz 390,0 MHz		_	3,2	3,5	dB
Amplitude ripple (p-p)	Δα				
385,0 MHz 390,0 MHz		_	0,9	1,4	dB
Return loss (Input and Output)					
385,0 MHz 390,0 MHz		11,0	12,5	-	dB
Group delay	τ				
385,0 MHz 390,0 MHz		—	140	180	ns
Deviation from lin. phase (in 1 MHz bandwid	th) Δφ				
385,0 MHz 390,0 MHz			0,9	5	•
Absolute attenuation	$\alpha_{abs}$				
45,0 MHz 81,5 MHz	0.00	40	70	_	dB
222,0 MHz 300,0 MHz		40	60	_	dB
303,5 MHz 345,0 MHz		20	45	_	dB
395,0 MHz 396,0 MHz		28	30	_	dB
396,0 MHz 400,0 MHz		30	32	_	dB
407,5 MHz 475,0 MHz		30	40	_	dB
475,0 MHz 1025,0 MHz		40	45	_	dB
1025,0 MHz 2000,0 MHz		20	30	_	dB
2000,0 MHz 4000,0 MHz		15	17	-	dB
Temperature coefficient of frequency	TC <sub>f</sub>	_	- 36		ppm/K



SAW Components		B3684
Low-Loss Filter		387,5 MHz
Data Sheet		
Characteristics		
Operating temperature:	T = -25 +75 °C	

Operating temperature:	$I = -25 \dots + 75 C$
Terminating source impedance:	$Z_{\rm S} = 50 \ \Omega$
Terminating load impedance:	$Z_{\rm L} = 50 \ \Omega$

		min.	typ.	max.	
Nominal frequency	f <sub>N</sub>		387,5		MHz
Maximum insertion attenuation	$\alpha_{max}$				
385,0 MHz 390,0 MHz		—	3,5	4,0	dB
Amplitude ripple (p-p)	Δα				
385,0 MHz 390,0 MHz		—	1,1	2,0	dB
Return loss (Input and Output)					
385,0 MHz 390,0 MHz		11,0	12,5	_	dB
Group delay	τ				
385,0 MHz 390,0 MHz		—	140	180	ns
Deviation from lin. phase (in 1 MHz bandwi	dth) Δφ				
385,0 MHz 390,0 MHz		—	1,3	5	•
Temperature coefficient of frequency	TC <sub>f</sub>		- 36		ppm/K



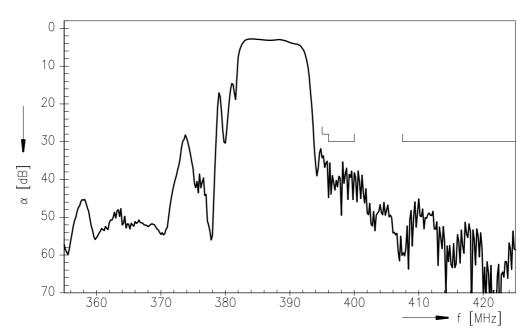
B3684



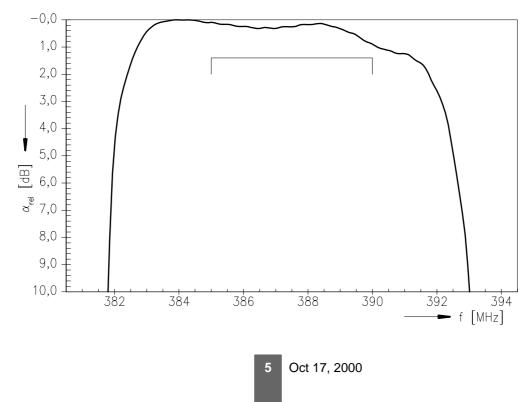
В	3684
387,5	MHz

Data Sheet

**Transfer function** 



Transfer function (pass band; +15 °C ... +35 °C)





SAW Components	B3684
Low-Loss Filter	387,5 MHz

**Data Sheet** 

#### Published by EPCOS AG Surface Acoustic Wave Components Division, OFW E NK P.O. Box 80 17 09, D-81617 München

© EPCOS AG 1999. All Rights Reserved.

As far as patents or other rights of third parties are concerned, liability is only assumed for components per se, not for applications, processes and circuits implemented within components or assemblies.

The information describes the type of component and shall not be considered as assured characteristics.

Terms of delivery and rights to change design reserved.

For questions on technology, prices and delivery please contact the sales offices of EPCOS AG or the international representatives.

Due to technical requirements components may contain dangerous substances. For information on the type in question please also contact one of our sales offices.

