

Technical Data Data Sheet N0857, Rev. A **Green Products** 

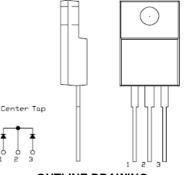
# **MBRF40150CT SCHOTTKY RECTIFIER**

### **Applications:**

- Switching power supply
- Converters
- Free-Wheeling diodes
- Reverse battery protection

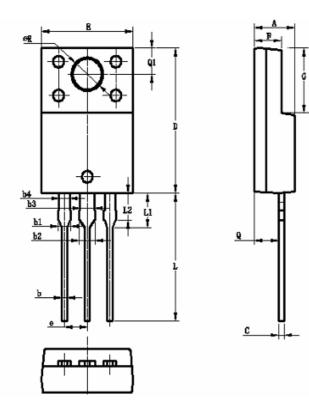
#### Features:

- 150°C TJ operation
- Center tap configuration
- Low forward voltage drop
- High purity, high temperature epoxy encapsulation for enhanced mechanical strength and moisture resistance
- High frequency operation
- Guard ring for enhanced ruggedness and long term reliability
- This is a Pb Free Device
- All SMC parts are traceable to the wafer lot
- Additional testing can be offered upon request



### OUTLINE DRAWING

### Mechanical Dimensions: In mm / Inches



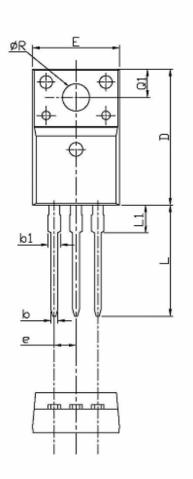
	OPTION	1 1(CJ)	OPTIO	N 2(HD)
Dim	Min	Max	Min	Max
Α	4.4	4.6	4.30	4.70
b	0.6T	YP	0.50	0.75
b1	1.3T	ΥP	1.30	1.40
b2	1.7T	ΥP	1.70	1.80
b3	1.6T	ΥP	1.50	1.75
b4	1.2TYP		1.10	1.35
С	0.60TYP		0.50	0.75
D	14.8	15.1	14.80	15.20
E	10.06	10.26	9.96	10.36
е	2.55TYP		2.54TYP	
F	2.9	3.1	2.80	3.20
G	6.5	6.9	6.50	6.90
L	12.7	13.7	13.2	12.8
L1	3.4	3.8	3.60	4.00
L2	2.6	3.0	-	-
Q	2.5	2.9	2.50	2.90
Q1	2.5	2.9	2.70REF	
ØR	3.5R	REF	3.50REF	

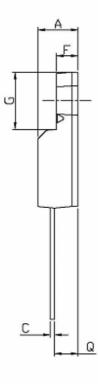
Weiqi Street, Airport Development Zone, Jiangning District, Nanjing, China 211113 (86) 25-87123907 •
FAX (86) 25-87123900 • World Wide Web Site - http://www.sangdest.com.cn • E-Mail Address - sales@ sangdest.com.cn •



Green Products

Technical Data Data Sheet N0857, Rev. A

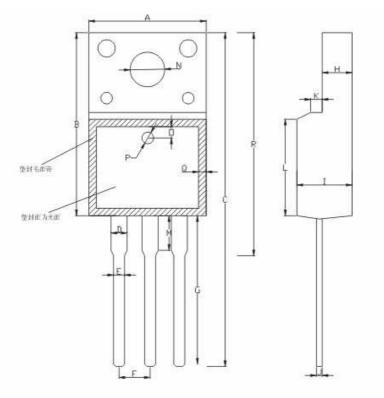




	OPTION 3		<b>OPTION 4</b>	
Dim	Min	Мах	Min	Max
Α	4.53	4.93	4.50	4.90
b	0.71	0.91	0.70	0.90
b1	1.15	1.39	1.33	1.47
С	0.36	0.53	0.45	0.60
D	15.67	16.07	15.67	16.07
E	9.96	10.36	9.96	10.36
е	2.54	ГҮР	2.54 BSC	
F	2.34	2.76	2.34	2.74
G	6.50	6.90	6.48	6.88
L	12.37	12.77	12.78	13.18
L1	2.23	2.63	3.03	3.43
Q	2.56	2.96	2.56	2.96
Q1	3.10	3.50	3.10	3.50
ØR	2.98	3.38	3.08	3.28



Technical Data Data Sheet N0857, Rev. A Green Products



A:10.20	$\pm 0.50$	B:15.90	$\pm 0.50$	C:29.00	$\pm 1.00$	D:1.24	$\pm 0.10$
E:0.80	$\pm 0.10$	F:2.54	$\pm 0.10$	G:13.10	$\pm 1,0$	H:2.55	$\pm 0.05$
I:4.70	$\pm 0.05$	J:0.50	$\pm 0.05$	K:1.20	$\pm 0.20$	L:8.00	$\pm 0.50$
M:3.00	$\pm 0.50$	N:3.20	$\pm 0.20$	O:1,25	$\pm 0.05$	P:1.5	$\pm 0.05$
Q:1.0	±0.20	R:19.2	$\pm 1.0$				

# **OPTION 5(SR)**

### ITO-220AB



#### Technical Data Data Sheet N0857, Rev. A

### **Green Products**

### Marking Diagram:



Cautions: Molding resin Epoxy resin UL:94V-0

### **Ordering Information:**

Device	Package	Shipping
MBRF40150CT	ITO-220AB (Pb-Free)	50pcs / tube

For information on tape and reel specifications, including part orientation and tape sizes, please refer to our Tape and Reel Packaging Specification.

### Maximum Ratings:

Characteristics	Symbol	Condition	Max.	Units
Peak Inverse Voltage	V <sub>RWM</sub>	-	150	V
Max. Average Forward Current	I <sub>F(AV)</sub>	50% duty cycle @T <sub>c</sub> =110℃, rectangular wave form	20(per leg) 40(Per device)	A
Max. Peak One Cycle Non- Repetitive Surge Current (per leg)	I <sub>FSM</sub>	8.3 ms, half Sine pulse	250	А

Weiqi Street, Airport Development Zone, Jiangning District, Nanjing, China 211113 (86) 25-87123907 •
 FAX (86) 25-87123900 • World Wide Web Site - http://www.sangdest.com.cn • E-Mail Address - sales@ sangdest.com.cn •

Where XXXXX is YYWWL

MBR F 40 150 CT SSG YY WW	= Device Type = Package type = Forward Current (40A) = Reverse Voltage (150V) = Configuration = SSG = Year = Week = Lot Number
L	= Lot Number



### Technical Data Data Sheet N0857, Rev. A

# Green Products

# **Electrical Characteristics:**

Characteristics	Symbol	Condition	Max.	Units
Max. Forward Voltage Drop	V <sub>F1</sub>	@ 20A, Pulse, T <sub>J</sub> = 25 °C	0.95	V
(per leg)*	V <sub>F2</sub>	@ 20 A, Pulse, T <sub>J</sub> = 125 °C	0.92	V
Max. Reverse Current at DC condition (per leg)	I <sub>R1</sub>	$@V_R = rated V_R$ T <sub>J</sub> = 25 °C	1.0	mA
Max. Reverse Current (per leg)*	I <sub>R2</sub>	$@V_R = rated V_R$ T <sub>J</sub> = 125 °C	15.0	mA
Non-Repetitive Avalanche Energy	Eas	$T_J = 25$ ° C, Ias = 2 A, L = 1mH	2	mJ
Max. Junction Capacitance (per leg)	CT	@V <sub>R</sub> = 5V, T <sub>C</sub> = 25 °C f <sub>SIG</sub> = 1MHz	900	pF
Typical Series Inductance (per leg)	L <sub>S</sub>	Measured lead to lead 5 mm from package body	8.0	nH
Max. Voltage Rate of Change	dv/dt	-	10,000	V/µs

\* Pulse Width < 300µs, Duty Cycle <2%

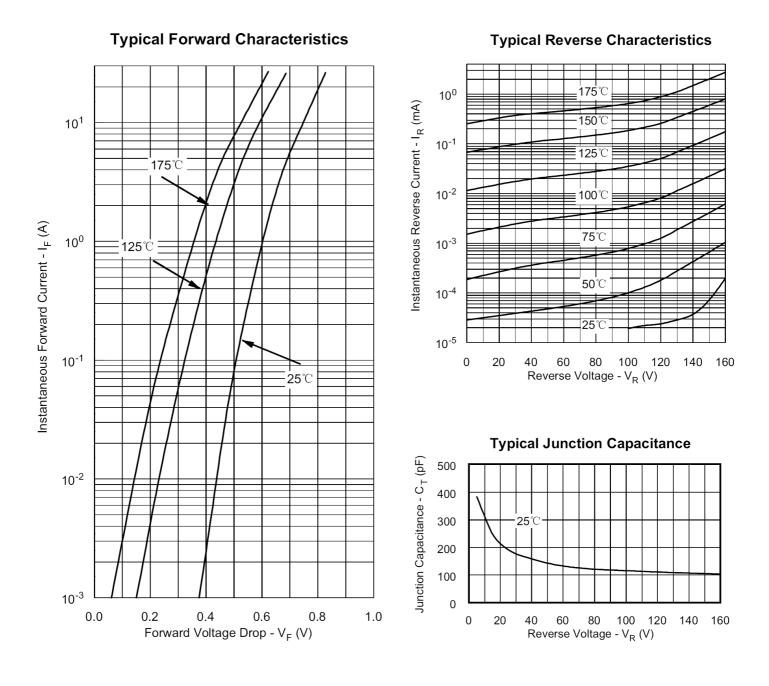
# **Thermal-Mechanical Specifications:**

Characteristics	Symbol	Condition	Specification	Units
Max. Junction Temperature	TJ	-	-55 to +150	°C
Max. Storage Temperature	T <sub>stg</sub>	-	-55 to +150	°C
Maximum Thermal Resistance Junction to Case (per leg)	R <sub>θJC</sub>	DC operation	3.0	°C/W
Approximate Weight	wt	-	2	g
Case Style		ITO-220AB		

Weiqi Street, Airport Development Zone, Jiangning District, Nanjing, China 211113 (86) 25-87123907 •
 FAX (86) 25-87123900 • World Wide Web Site - http://www.sangdest.com.cn • E-Mail Address - sales@ sangdest.com.cn •



Technical Data Data Sheet N0857, Rev. A **Green Products** 





#### Technical Data Data Sheet N0857, Rev. A

#### **Green Products**

#### DISCLAIMER:

1- The information given herein, including the specifications and dimensions, is subject to change without prior notice to improve product characteristics. Before ordering, purchasers are advised to contact the SMC - Sangdest Microelectronics (Nanjing) Co., Ltd sales department for the latest version of the datasheet(s).

2- In cases where extremely high reliability is required (such as use in nuclear power control, aerospace and aviation, traffic equipment, medical equipment, and safety equipment), safety should be ensured by using semiconductor devices that feature assured safety or by means of users' fail-safe precautions or other arrangement.

3- In no event shall SMC - Sangdest Microelectronics (Nanjing) Co., Ltd be liable for any damages that may result from an accident or any other cause during operation of the user's units according to the datasheet(s). SMC - Sangdest Microelectronics (Nanjing) Co., Ltd assumes no responsibility for any intellectual property claims or any other problems that may result from applications of information, products or circuits described in the datasheets.

4- In no event shall SMC - Sangdest Microelectronics (Nanjing) Co., Ltd be liable for any failure in a semiconductor device or any secondary damage resulting from use at a value exceeding the absolute maximum rating.

5- No license is granted by the datasheet(s) under any patents or other rights of any third party or SMC - Sangdest Microelectronics (Nanjing) Co., Ltd.

6- The datasheet(s) may not be reproduced or duplicated, in any form, in whole or part, without the expressed written permission of SMC - Sangdest Microelectronics (Nanjing) Co., Ltd.

7- The products (technologies) described in the datasheet(s) are not to be provided to any party whose purpose in their application will hinder maintenance of international peace and safety nor are they to be applied to that purpose by their direct purchasers or any third party. When exporting these products (technologies), the necessary procedures are to be taken in accordance with related laws and regulations.

Weiqi Street, Airport Development Zone, Jiangning District, Nanjing, China 211113 (86) 25-87123907 •
FAX (86) 25-87123900 • World Wide Web Site - http://www.sangdest.com.cn • E-Mail Address - sales@ sangdest.com.cn •